# Efficiently Computing Static Single Assignment Form and the Control Dependence Graph

RON CYTRON, JEANNE FERRANTE, BARRY K. ROSEN, and MARK N. WEGMAN IBM Research Division and F. KENNETH ZADECK Brown University

In optimizing compilers, data structure choices directly influence the power and efficiency of practical program optimization. A poor choice of data structure can inhibit optimization or slow compilation to the point that advanced optimization features become undesirable. Recently, static single assignment form and the control dependence graph have been proposed to represent data flow and control flow properties of programs. Each of these previously unrelated techniques lends efficiency and power to a useful class of program optimizations. Although both of these structures are attractive, the difficulty of their construction and their potential size have discouraged their use. We present new algorithms that efficiently compute these data structures for arbitrary control flow graphs. The algorithms use *dominance frontiers*, a new concept that may have other applications. We also give analytical and experimental evidence that all of these data structures are usually linear in the size of the original program. This paper thus presents strong evidence that these structures can be of practical use in optimization.

Categories and Subject Descriptors: D.3.3 [**Programming Languages**]: Language Constructs—control structures; data types and structures; procedures, functions and subroutines; D.3.4 [**Programming Languages**]: Processors—compilers; optimization; I.1.2 [Algebraic Manipulation]: Algorithms—analysis of algorithms; I.2.2 [Artificial Intelligence]: Automatic Programming—program transformation

© 1991 ACM 0164-0925/91/1000-0451 \$01.50

ACM Transactions on Programming Languages and Systems, Vol 13, No 4, October, 1991, Pages 451-490

A preliminary version of this paper, "An Efficient Method of Computing Static Single Assignment Form," appeared in the Conference Record of the 16th ACM Symposium on Principles of Programming Languages (Jan. 1989).

F. K. Zadeck's work on this paper was partially supported by the IBM Corporation, the Office of Naval Research, and the Defense Advanced Research Projects Agency under contract N00014-83-K-0146 and ARPA order 6320, Amendment 1.

Authors' addresses: R. Cytron, J. Ferrante, and M. N. Wegman, Computer Sciences Department, IBM Research Division, P. O. Box 704, Yorktown Heights, NY 10598; B. K. Rosen, Mathematical Sciences Department, IBM Research Division, P. O. Box 218, Yorktown Heights, NY 10598; F. K. Zadeck, Computer Science Department, P.O. Box 1910, Brown University, Providence, RI 02912.

Permission to copy without fee all or part of this material is granted provided that the copies are not made or distributed for direct commercial advantage, the ACM copyright notice and the title of the publication and its date appear, and notice is given that copying is by permission of the Association for Computing Machinery. To copy otherwise, or to republish, requires a fee and/or specific permission.

#### 452 • Ron Cytron et al.

General Terms: Algorithms, Languages

Additional Key Words and Phrases: Control dependence, control flow graph, def-use chain, dominator, optimizing compilers

## 1. INTRODUCTION

In optimizing compilers, data structure choices directly influence the power and efficiency of practical program optimization. A poor choice of data structure can inhibit optimization or slow compilation to the point where advanced optimization features become undesirable. Recently, static single assignment (SSA) form [5, 43] and the control dependence graph [24] have been proposed to represent data flow and control flow properties of programs. Each of these previously unrelated techniques lends efficiency and power to a useful class of program optimizations. Although both of these structures are attractive, the difficulty of their construction and their potential size have discouraged their use [4]. We present new algorithms that efficiently compute these data structures for arbitrary control flow graphs. The algorithms use *dominance frontiers*, a new concept that may have other applications. We also give analytical and experimental evidence that the sum of the sizes of all the dominance frontiers is usually linear in the size of the original program. This paper thus presents strong evidence that SSA form and control dependences can be of practical use in optimization.

Figure 1 illustrates the role of SSA form in a compiler. The intermediate code is put into SSA form, optimized in various ways, and then translated back out of SSA form. Optimizations that can benefit from using SSA form include code motion [22] and elimination of partial redundancies [43], as well as the constant propagation discussed later in this section.

Variants of SSA form have been used for detecting program equivalence [5, 52] and for increasing parallelism in imperative programs [21]. The representation of simple data flow information (def-use chains) may be made more compact through SSA form. If a variable has D definitions and U uses, then there can be  $D \times U$  def-use chains. When similar information is encoded in SSA form, there can be at most E def-use chains, where E is the number of edges in the control flow graph [40]. Moreover, the def-use information encoded in SSA form can be updated easily when optimizations are applied. This is important for a constant propagation algorithm that deletes branches to code proven at compile time to be unexecutable [50]. Specifically, the def-use information is just a list, for each variable, of the places in the program text that use that variable. Every use of V is indeed a use of the value provided by the (unique) assignment to V.

To see the intuition behind SSA form, it is helpful to begin with straight-line code. Each assignment to a variable is given a unique name (shown as a subscript in Figure 2), and all of the uses reached by that assignment are renamed to match the assignment's new name.

Most programs, however, have branch and join nodes. At the join nodes, we add a special form of assignment called a  $\phi$ -function. In Figure 3, the ACM Transactions on Programming Languages and Systems. Vol. 13, No. 4, October 1991.

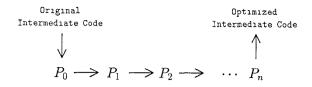


Fig. 1. Vertical arrows represent translation to/from static single assignment form. Horizontal arrows represent optimizations.

$$V \leftarrow 4$$
 $V_1 \leftarrow 4$  $\leftarrow V + 5$  $\leftarrow V_1 + 5$  $V \leftarrow 6$  $V_2 \leftarrow 6$  $\leftarrow V + 7$  $\leftarrow V_2 + 7$ 

Fig. 2. Straight-line code and its single assignment version.

if P	if P
then V - 4	then $V_1 \leftarrow 4$
else V ← 6	else V <sub>2</sub> ← 6
	$\mathbf{v_3} \leftarrow \phi(\mathbf{v_1}, \mathbf{v_2})$
/* Use V several times. */	/* Use $V_3$ several times. */

Fig. 3. if-then-else and its single assignment version.

operands to the  $\phi$ -function indicate which assignments to V reach the join point. Subsequent uses of V become uses of  $V_3$ . The old variable V is thus replaced by new variables  $V_1, V_2, V_3, \ldots$ , and each use of  $V_i$  is reached by just one assignment to  $V_i$ . Indeed, there is only one assignment to  $V_i$  in the entire program. This simplifies the record keeping for several optimizations. An especially clear example is constant propagation based on SSA form [50]; the next subsection sketches this application.

#### 1.1 Constant Propagation

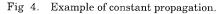
Figure 4 is a more elaborate version of Figure 3. The **else** branch includes a test of  $\mathbf{Q}$ , and propagating the constant **true** to this use of  $\mathbf{Q}$  tells a compiler that the **else** branch never falls through to the join point. If  $\mathbf{Q}$  is the constant **true**, then all uses of  $\mathbf{V}$  after the join point are really uses of the constant 4. Such possibilities can be taken into account without SSA form, but the processing is either costly [48] or difficult to understand [49]. With SSA form, the algorithm is fast and simple.

Initially, the algorithm assumes that each edge is *unexecutable* (i.e., never followed at run time) and that each variable is constant with an as-yet unknown value (denoted T). Worklists are initialized appropriately, and the assumptions are corrected until they stabilize. Suppose the algorithm finds that variable **P** is *not* constant (denoted  $\perp$ ) and, hence, that either branch of

ACM Transactions on Programming Languages and Systems, Vol. 13. No. 4, October 1991.

• Ron Cytron et al

if P	if P
then do V 🛶 4	then do $V_1 \leftarrow 4$
end	end
else do V ← 6	else do $V_2 \leftarrow 6$
if Q then return	if Q then return
end	end
	$v_3 \leftarrow \phi(v_1, v_2)$
← V + 5	← V <sub>3</sub> + 5



the outer conditional may be taken. The outedges of the test of **P** are marked executable, and the statements they reach are processed. When  $V_1 \leftarrow 4$  is processed, the assumption about  $V_1$  is changed from T to 4, and all uses of  $V_1$  are notified that they are uses of 4. (Each use of  $V_1$  is indeed a use of this value, thanks to the single assignment property.) In particular, the  $\phi$ -function combines 4 with V<sub>2</sub>. The second operand of the  $\phi$ -function, however, is associated with the inedge of the join point that corresponds to falling through the else branch. So long as this edge is considered unexecutable, the algorithm uses T for the second operand, no matter what is currently assumed about  $V_2.$  Combining 4 with  $\intercal$  yields 4, so uses of  $V_3$  are still tentatively assumed to be uses of 4. Eventually, the assumption about  $\mathbf{Q}$  may change from  $\top$  to a known constant or to  $\perp$ . A change to either false or  $\perp$ would lead to the discovery that the second inedge of the join point can be followed, and then the 6 at  $V_2$  combines with the 4 at  $V_1$  to yield  $\perp$  at  $V_3$ . A change to true would have no effect on the assumption at  $V_3$ . Traditional constant propagation algorithms, on the other hand, would see that assignments of two different constants to V seem to "reach" all uses after the join point. They would thus decide that V is not constant at these uses.

The algorithm just sketched is linear in the size of the SSA program it sees [50], but this size might be nonlinear in the size of the original program. In particular, it would be safe but inefficient to place a  $\phi$ -function for every variable at every join point. This paper shows how to obtain SSA form efficiently. When  $\phi$ -functions are placed carefully, nonlinear behavior is still possible but is unlikely in practice. The size of the SSA program is typically linear in the size of the original program; the time to do the work is essentially linear in the SSA size.

#### 1.2 Where to Place $\phi$ -Functions

At first glance, careful placement might seem to require the enumeration of pairs of assignment statements for each variable. Checking whether there are *two* assignments to V that reach a common point might seem to be intrinsically nonlinear. In fact, however, it is enough to look at the *dominance frontier* of each node in the control flow graph. Leaving the technicalities to later sections, we sketch the method here.

ACM Transactions on Programming Languages and Systems, Vol 13, No 4, October 1991

Suppose that a variable V has just one assignment in the original program, so that any use of V will be either a use of the value  $V_0$  at entry to the program or a use of the value  $V_1$  from the most recent execution of the assignment to V. Let X be the basic block of code that assigns to V, so X will determine the value of V when control flows along any edge  $X \to Y$  to a basic block Y. When entered along  $X \to Y$ , the code in Y will see  $V_1$  and be unaffected by  $\mathbf{V}_0$ . If  $Y \neq X$ , but all paths to Y must still go through X (in which case X is said to strictly dominate Y), then the code in Y will always see  $V_1$ . Indeed, any node strictly dominated by X will always see  $V_1$ , no matter how far from X it may be. Eventually, however, control may be able to reach a node Z not strictly dominated by X. Suppose Z is the first such node on a path, so that Z sees  $V_1$  along one inedge but may see  $V_0$  along another inedge. Then Z is said to be in the dominance frontier of X and is clearly in need of a  $\phi$ -function for V. In general, no matter how many assignments to V may appear in the original program and no matter how complex the control flow may be, we can place  $\phi$ -functions for V by finding the dominance frontier of every node that assigns to V, then the dominance frontier of every node where a  $\phi$ -function has already been placed, and so on.

The same concept of dominance frontiers used for computing SSA form can also be used to compute control dependences [20, 24], which identify those conditions affecting statement execution. Informally, a statement is control dependent on a branch if one edge from the branch definitely causes that statement to execute while another edge can cause the statement to be skipped. Such information is vital for detection of parallelism [2], program optimization, and program analysis [28].

## 1.3 Outline of the Rest of the Paper

Section 2 reviews the representation of control flow by a directed graph. Section 3 explains SSA form and sketches how to construct it. This section also considers variants of SSA form as defined here. Our algorithm can be adjusted to deal with these variants. Section 4 reviews the dominator tree concept and formalizes dominance frontiers. Then we show how to compute SSA form (Section 5) and the control dependence graph (Section 6) efficiently. Section 7 explains how to translate out of SSA form. Section 8 shows that our algorithms are linear in the size of programs restricted to certain control structures. We also give evidence of general linear behavior by reporting on experiments with FORTRAN programs. Section 9 summarizes the algorithms and time bounds, compares our technique with other techniques, and presents some conclusions.

#### 2. CONTROL FLOW GRAPHS

The statements of a program are organized into (not necessarily maximal) basic blocks, where program flow enters a basic block at its first statement and leaves the basic block at its last statement [1, 36]. Basic blocks are indicated by the column of numbers in parentheses in Figure 5. A *control flow graph* is a directed graph whose nodes are the basic blocks of a program and two additional nodes, **Entry** and **Exit**. There is an edge from **Entry** to

ACM Transactions on Programming Languages and Systems, Vol. 13, No. 4, October 1991

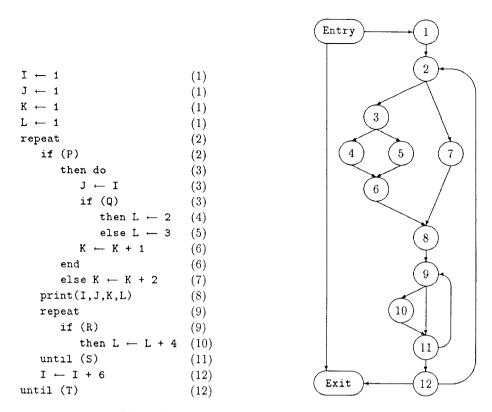


Fig 5 Simple program and its control flow graph.

any basic block at which the program can be entered, and there is an edge to **Exit** from any basic block that can exit the program. For reasons related to the representation of control dependences and explained in Section 6, there is also an edge from **Entry** to **Exit**. The other edges of the graph represent transfers of control (jumps) between the basic blocks. We assume that each node is on a path from **Entry** and on a path to **Exit**. For each node X, a successor of X is any node Y with an edge  $X \rightarrow Y$  in the graph, and Succ(X) is the set of all successors of X; similarly for predecessors. A node with more than one successor is a branch node; a node with more than one successor is a branch node; a node with more than one successor is a success that each variable is considered to have an assignment in **Entry** to represent whatever value the variable may have when the program is entered. This assignment is treated just like the ones that appear explicitly in the code. Throughout this paper, CFG denotes the control flow graph of the program under discussion.

For any nonnegative integer J, a path of length J in CFG consists of a sequence of J + 1 nodes (denoted  $X_0, \ldots, X_J$ ) and a sequence of J edges (denoted  $e_1, \ldots, e_J$ ) such that  $e_j$  runs from  $X_{j-1}$  to  $X_j$  for all j with  $1 \le j \le J$ . (We write  $e_j: X_{j-1} \to X_j$ .) As is usual with sequences, one item (node or edge) may occur several times. The null path, with J = 0, is

ACM Transactions on Programming Languages and Systems, Vol 13, No 4, October 1991

allowed. We write  $p: X_0 \xrightarrow{*} X_J$  for an unrestricted path p, but  $p: X_0 \xrightarrow{+} X_J$  if p is known to be nonnull.

Nonnull paths  $p: X_0 \xrightarrow{+} X_J$  and  $q: Y_0 \xrightarrow{+} Y_K$  are said to *converge* at a node Z if

$$X_0 \neq Y_0; \tag{1}$$

$$X_{J} = Z = Y_{K}; \tag{2}$$

$$(X_j = Y_k) \Rightarrow (j = J \text{ or } k = K).$$
(3)

Intuitively, the paths p and q start at different nodes and are almost node-disjoint, but they come together at the end. The use of *or* rather than *and* in (3) is deliberate. One of the paths may happen to be a cycle  $Z \xrightarrow{+} Z$ , but we still need to consider the possibility of convergence.

#### 3. STATIC SINGLE ASSIGNMENT FORM

This section initially assumes that programs have been expanded to an intermediate form in which each statement evaluates some expressions and uses the results either to determine a branch or to assign to some variables. (Other program constructs are considered in Section 3.1.) An assignment statement A has the form  $LHS(A) \leftarrow RHS(A)$ , where the left-hand side LHS(A) is a tuple of distinct target variables  $\langle U, V, \ldots \rangle$  and the right-hand side RHS(A) is a tuple of expressions, with the same length as the LHS tuple. Each target variable in LHS(A) is assigned the corresponding value from RHS(A). In the examples already discussed, all tuples are 1-tuples, and there is no need to distinguish between V and  $\langle V \rangle$ . Section 3.1 sketches the use of longer tuples in expanding other program constructs (such as procedure calls) so as to make explicit the variables used and/or changed by the statements in the source program. Such explicitness is a prerequisite for most optimizations anyway. The only novelty in our use of tuples is the fact that they provide a simple and uniform way to fold the results of analysis into the intermediate text. Practical concerns about the size of the intermediate text are addressed in Section 3.1.

Translating a program into SSA form is a two-step process. In the first step, some trivial  $\phi$ -functions  $V \leftarrow \phi(V, V, \ldots)$  are inserted at some of the join nodes in the program's control flow graph. In the second step, new variables  $V_i$  (for  $i = 0, 1, 2, \ldots$ ) are generated. Each mention of a variable V in the program is replaced by a mention of one of the new variables  $V_i$ , where a *mention* may be in a branch expression or on either side of an assignment statement. Throughout this paper, an assignment statement may be either an ordinary assignment or a  $\phi$ -function. Figure 6 displays the result of translating a simple program to SSA form.

A  $\phi$ -function at entrance to a node X has the form  $V \leftarrow \phi(R, S, ...)$ , where V, R, S, ... are variables. The number of operands R, S, ... is the number of control flow predecessors of X. The predecessors of X are listed in some arbitrary fixed order, and the *j*th operand of  $\phi$  is associated with the *j*th

ACM Transactions on Programming Languages and Systems, Vol. 13, No. 4, October 1991.

```
I ← 1
                                           I_1 \leftarrow 1
J \leftarrow 1
                                           J_1 \leftarrow 1
K ← 1
                                           K<sub>1</sub> ← 1
L \leftarrow 1
                                           L_1 \leftarrow 1
repeat
                                           repeat
                                                I_2 \leftarrow \phi(I_3, I_1)
                                                J_2 \leftarrow \phi(J_4, J_1)
                                                K_2 \leftarrow \phi(K_5, K_1)
                                               L_2 \leftarrow \phi(L_9, L_1)
     if (P)
                                                if (P)
          then do
                                                     then do
              J \leftarrow I
                                                          J_3 \leftarrow I_2
               if (Q)
                                                          if (Q)
                    then L \leftarrow 2
                                                              then L_3 \leftarrow 2
                    else L \leftarrow 3
                                                              else L<sub>4</sub> \leftarrow 3
                                                          L_5 \leftarrow \phi(L_3, L_4)
              K - K + 1
                                                         K_3 \leftarrow K_2 + 1
          end
                                                     end
                                                     else K<sub>4</sub> \leftarrow K<sub>2</sub> + 2
          else K \leftarrow K + 2
                                                J_4 \leftarrow \phi(J_3, J_2)
                                                K_5 \leftarrow \phi(K_3, K_4)
                                                L_6 \leftarrow \phi(L_2, L_5)
     print(I,J,K,L)
                                                print(I_2, J_4, K_5, L_6)
     repeat
                                                repeat
                                                     L_7 \leftarrow \phi(L_9, L_6)
          if (R)
                                                     if (R)
                                                          then L_8 \leftarrow L_7 + 4
              then L \leftarrow L + 4
                                                    L_9 \leftarrow \phi(L_8, L_7)
                                                until (S)
     until (S)
     I \leftarrow I + 6
                                                I_3 \leftarrow I_2 + 6
until (T)
                                           until (T)
```

Fig. 6 Simple program and its SSA form.

predecessor. If control reaches X from its *j*th predecessor, then the run-time support<sup>1</sup> remembers *j* while executing the  $\phi$ -functions in X. The value of  $\phi(R, S, \ldots)$  is just the value of the *j*th operand. Each execution of a  $\phi$ -function uses only one of the operands, but which one depends on the flow of control just before entering X. Any  $\phi$ -functions in X are executed before the ordinary statements in X. Some variants of  $\phi$ -functions as defined here are useful for special purposes. For example, each  $\phi$ -function can be tagged

<sup>&</sup>lt;sup>1</sup>When SSA form is used only as an intermediate form (Figure 1), there is no need actually to provide this support. For us, the semantics of  $\phi$  are only important when assessing the correctness of intermediate steps in a sequence of program transformations beginning and ending with code that has no  $\phi$ -functions. Others [6, 11, 52] have found it useful to give  $\phi$  another parameter that incidentally encodes j, under various restrictions on the control flow.

ACM Transactions on Programming Languages and Systems, Vol. 13, No 4, October 1991

with the node X where it appears [5]. When the control flow of a language is suitably restricted, each  $\phi$ -function can be tagged with information about conditionals or loops [5, 6, 11, 52]. The algorithms in this paper apply to such variants as well.

SSA form may be considered as a property of a single program or as a relation between two programs. A single program is defined to be *in* SSA form if each variable is a target of exactly one assignment statement in the program text. Translation *to* SSA form replaces the original program by a new program with the same control flow graph. For every original variable V, the following conditions are required of the new program:

- (1) If two nonnull paths  $X \xrightarrow{+} Z$  and  $Y \xrightarrow{+} Z$  converge at a node Z, and nodes X and Y contain assignments to V (in the original program), then a trivial  $\phi$ -function  $V \leftarrow \phi(V, \ldots, V)$  has been inserted at Z (in the new program).
- (2) Each mention of V in the original program or in an inserted  $\phi$ -function has been replaced by a mention of a new variable  $V_i$ , leaving the new program in SSA form.
- (3) Along any control flow path, consider any use of a variable V (in the original program) and the corresponding use of  $V_i$  (in the new program). Then V and  $V_i$  have the same value.

Translation to minimal SSA form is translation to SSA form with the proviso that the number of  $\phi$ -functions inserted is as small as possible, subject to Condition (1) above. The optimizations that depend on SSA form are still valid if there are some extraneous  $\phi$ -functions beyond those that would appear in minimal SSA form. However, extraneous  $\phi$ -functions can cause information to be lost, and they always add unnecessary overhead to the optimization process itself. Thus, it is important to place  $\phi$ -functions only where they are required. One variant of SSA form [52] would sometimes forego placing a  $\phi$ -function at a convergence point Z, so long as there are no more uses for V in or after Z. The  $\phi$ -function could then be omitted without any risk of losing Condition (3). This has been called *pruned* SSA form [16], and it is sometimes preferable to our placement at all convergence points. However, as Figure 16 in Section 7 illustrates, our form is sometimes preferable to pruned form. When desired, pruned SSA form can be obtained by a simple adjustment of our algorithm [16, Section 5.1].

For any variable V, the nodes at which we should insert  $\phi$ -functions in the original program can be defined recursively by Condition (1) in the definition of SSA form. A node Z needs a  $\phi$ -function for V if Z is a convergence point for two paths that originate at two different nodes, both nodes containing assignments to V or needing  $\phi$ -functions for V. Nonrecursively, we may observe that a node Z needs a  $\phi$ -function for V because Z is a convergence point for two nonnull paths  $X \xrightarrow{+} Z$  and  $Y \xrightarrow{+} Z$  that start at nodes X and Y already containing assignments to V. If Z did not already contain an assignment to V, then the  $\phi$ -function inserted at Z adds Z to the set of nodes that contain assignments to V. With more nodes to consider as origins of paths, we may observe more nodes appearing as convergence points of

ACM Transactions on Programming Languages and Systems, Vol. 13, No. 4, October 1991.

nonnull paths originating at nodes with assignments to V. The set of nodes needing  $\phi$ -functions could thus be found by iterating an observation/insertion cycle.<sup>2</sup> The algorithm presented here obtains the same end results in much less time.

## 3.1 Other Program Constructs

If the source program computes expressions using constants and scalar variables to assign values to scalar variables, then it is straightforward to derive an intermediate text that is ready to be put into SSA form (or otherwise analyzed and transformed by an optimizing compiler). However, source programs commonly use other constructs as well: Some variables are not scalars, and some computations do not explicitly indicate which variables they use or change. This section sketches how to map some important constructs to an explicit intermediate text suitable for use in a compiler.

3.1.1 *Arrays*. It will suffice to consider one-dimensional arrays here. Arrays of higher dimension involve more notation but no more concerns.

If A and B are array variables, then array assignment statements like  $A \leftarrow B$  or  $A \leftarrow 0$ , if allowed by the source language, can be treated just like assignments to scalar variables. Many of the mentions of A in the source program, however, will be mentions of A(i) for some index i, which may be taken to be an integer variable. Treating A(i) as a variable would be awkward, both because an assignment to A(i) may or may not change the value of A(j) and because the value of A(i) could be changed by assigning to i rather than to A(i). An easier approach is illustrated in Figure 7. The entire array is treated like a single scalar variable, which may be one of the operands of Access or Update.<sup>3</sup> The expression Access(A, i) evaluates to the ith component of A; the expression Update(A, j, V) evaluates to an array value that is of the same size as A and has the same component values, except for V as the value of the jth component. Assigning a scalar value V to A(j) is equivalent to assigning an array value to the entire array A, where the new array value depends on the old one, as well as on the index i and on the new scalar value V. The translation to SSA form is unconcerned with whether the values of variables are large objects or what the operators mean.

As with scalars, translation of array references to SSA form removes some anti- and output-dependences [32]. In the program in Figure 7a, dependence analysis may prohibit reordering the use of A(i) by the first statement and the definition of A(j) by the second statement. After translation to SSA form, the two references to A have been renamed, and reordering is then possible. For example, the two statements can execute concurrently. Where optimization does not reorder the two references, Section 7.2 describes how transla-

<sup>&</sup>lt;sup>2</sup>In typical cases, paths originating at  $\phi$ -functions add nothing beyond the contributions from paths originating at ordinary assignments. The straightforward iteration is still too slow, even in typical cases

<sup>&</sup>lt;sup>3</sup>This notation is similar to *Select* and *Update* [24], which, in turn, is similar to notation for referencing aggregate structures in a data flow language [23].

ACM Transactions on Programming Languages and Systems, Vol. 13, No. 4, October 1991

$$\begin{array}{cccc} \leftarrow A(i) & \leftarrow Access(A,i) & \leftarrow Access(A_{8},i_{7}) \\ A(j) \leftarrow V & A \leftarrow Update(A,j,V) & A_{9} \leftarrow Update(A_{8},j_{6},V_{5}) \\ \leftarrow A(k) + 2 & T \leftarrow Access(A,k) & T_{1} \leftarrow Access(A_{9},k_{4}) \\ & & & & & \\ & & & & & \\ & & & & & \\ & & & & & \\ & & & & & \\ & & & & & \\ & & & & & \\ & & & & & \\ & & & & & \\ & & & & & \\ & & & & & \\ & & & & & \\ & & & & & \\ & & & & & \\ & & & & & \\ & & & & & \\ & & & & & \\ & & & & & \\ & & & & & \\ & & & & \\ & & & & \\ & & & & \\ & & & & \\ & & & & \\ & & & & \\ & & & & \\ & & & & \\ & & & & \\ & & & & \\ & & & \\ & & & & \\ & & & & \\ & & &$$

Fig. 7. Source code with array component references (a) is equivalent to code with explicit **Access** and **Update** operators that treat the array **A** just like a scalar (b). Transformation to SSA form proceeds as usual (c).

tion out of SSA form reclaims storage that would otherwise be necessary to maintain distinct variables.

Consider the loop shown in Figure 8a, which assigns to every component of array **A**. The value assigned to each component **A**(i) does not depend (even indirectly) on any of the values previously assigned to components of **A**. In terms of its effect on **A**, the whole loop is like an assignment of the form  $\mathbf{A} \leftarrow (\ldots)$ , where **A** is not used in  $(\ldots)$ . Any assignment to a component of **A** that is not used before entering such an *initialization* loop is dead code that should be eliminated. With or without SSA form, the **Update** operator in Figure 8b makes **A** appear to be live at entry to the loop.

One reasonable response to the crudeness of the Update operator is to accept it. Address calculations and other genuine scalar calculations can still be optimized extensively. Another response is to perform dependence analysis [3, 10, 32, 51], which can sometimes determine that no subsequent accesses of A require values produced by any other assignment to A. Such is the case for each execution of the assignment to A(i) in Figure 8a. The assignment statement can then be viewed as an initialization of  $\mathbf{A}$ . The problem for us, or for anyone who uses Update to make arrays look like scalars, is to communicate some of the results of dependence analysis to optimizations (like dead code elimination) that are usually formulated in terms of "scalar" variables. A simple solution to this formal problem is shown in Figure 8c, where the **HiddenUpdate** operator does not mention the assigned array operand. The actual code generated for an assignment from a **HiddenUpdate** expression is *exactly* the same as for an assignment from the corresponding **Update** expression, where the hidden operand is supplied by the target of the assignment.

3.1.2 Structures. A structure can be generally regarded as an array, where references to structure fields are treated as references to elements of the array. Thus, an assignment to a structure field is translated into an **Update** of the structure, and a use of a structure field is translated into an **Access** of the structure. In the prevalent case of simple structure field references, this treatment results in arrays whose elements are indexed by constants. Dependence analysis can often determine independence among such accesses, so that optimizations may move an assignment to one field far from an assignment to another field. If analysis or language semantics reveals a structure whose n fields are always accessed disjointly, then the

ACM Transactions on Programming Languages and Systems, Vol. 13, No. 4, October 1991.

<pre>integer A(1:100)</pre>	integer A <sub>O</sub> (1:100)	integer A <sub>O</sub> (1:100)
	integer A <sub>1</sub> (1:100)	integer $A_1(1:100)$
	integer $A_2(1:100)$	integer $A_2(1:100)$
i ← 1	$i_1 \leftarrow 1$	i <sub>1</sub> ← 1
repeat	repeat	repeat
	$i_2 \leftarrow \phi(i_1, i_3)$	$i_2 \leftarrow \phi(i_1, i_3)$
	$\mathbf{A_1} \leftarrow \phi(\mathbf{A_0}, \mathbf{A_2})$	$\mathbf{A_1} \leftarrow \phi(\mathbf{A_0}, \mathbf{A_2})$
$A(i) \leftarrow i$	$A_2 \leftarrow Update(A_1, i_2, i_2)$	$A_2 \leftarrow \texttt{HiddenUpdate}(i_2, i_2)$
i ← i + 1	$i_3 \leftarrow i_2 + 1$	$i_3 \leftarrow i_2 + 1$
until i $\geq$ 100	until $i_3 \ge 100$	until i <sub>3</sub> $\geq$ 100
(a)	(b)	(c)

Fig. 8. Source loop with array assignment (a) is equivalent to code with an **Update** operator that treats the array **A** just like a scalar (b). As Section 7.2 explains, the eventual translation out of SSA form will leave just one array here. Using **HiddenUpdate** (c) is a purely formal way to summarize some results of dependency analysis, if available.

structure can be decomposed into n distinct variables. The elements of such structures are united in the source program only for organizational reasons, and the expression of the structure's decomposition in SSA form makes the program's actual use of the structure more apparent to subsequent optimization.

3.1.3 Implicit References to Variables. The construction of SSA form requires knowing those variables modified and used by a statement. In addition to those variables explicitly referenced, a statement may use or modify variables not mentioned by the statement itself. Examples of such *implicit* references are global variables modified or used by a procedure call, aliased variables, and dereferenced pointer variables. To obtain SSA form, we must account for implicit as well as explicit references, either by conservative assumptions or by analysis. Heap storage can be conservatively modeled by representing the entire heap as a single variable that is both modified and used by any statement that may change the heap. More refined modeling is also possible [15], but the conservative approach is already strong enough to support optimization of code that does not involve the heap but is interspersed with heap-dependent code.

For any statement S, three types of references affect translation into SSA form:

- (1) MustMod(S) is the set of variables that must be modified by execution of S.
- (2) MayMod(S) is the set of variables that may be modified by execution of S.
- (3) MayUse(S) is the set of variables whose values prior to execution of S may be used by S.

We represent implicit references for any statement S by transformation to an assignment statement A, where all the variables in MayMod(S) appear

ACM Transactions on Programming Languages and Systems, Vol. 13, No. 4, October 1991.

in LHS(A) and all the variables in  $MayUse(S) \cup (MayMod(S) - MustMod(S))$  appear in RHS(A).

An optimizing compiler may or may not have access to the bodies of all procedures called (directly or indirectly) or to summaries of their effects. If no specific information is available, it is customary to make conservative assumptions. A call might change any global variable or any parameter passed by reference, but it is reasonable to assume that variables local to the caller will *not* change. Such assumptions limit the extent that transformations can be performed. Techniques are available to extract more detailed information: To determine parameter aliasing and effects of procedures on global variables, see [7–9], [19], [37], and [42]; to determine pointer aliasing, see [14, 15, 27, 29, 33, 34], and [44].

When a sophisticated analysis technique is applied, the usual result is that there are few side effects and the tuples (both *LHS* and *RHS*) are small. Small tuples can be represented directly. Sophisticated analysis, however, is often unavailable. Many compilers do no interprocedural analysis at all. Consider a call to an external procedure that has not been analyzed. Both tuples for the call must contain all global variables. The compiler's own representation of the tuples can still be compact. The representation can be a structure that includes a flag (set to indicate that all globals are in the tuple) plus a direct representation of the few local variables that are in the tuple because of parameter transmission. The intuitive explanations and theoretical analyses of optimization techniques (with or without SSA form) are conveniently formulated in terms of explicit tuples; compact representations can still be used in the implementations.

#### 3.2 Overview of the SSA Algorithm

Translation to minimal SSA form is done in three steps:

- (1) The *dominance frontier* mapping is constructed from the control flow graph (Section 4.2).
- (2) Using the dominance frontiers, the locations of the  $\phi$ -functions for each variable in the original program are determined (Section 5.1).
- (3) The variables are *renamed* (Section 5.2) by replacing each mention of an original variable V by an appropriate mention of a new variable  $V_i$ .

#### 4. DOMINANCE

Section 4.1 reviews the dominance relation [47] between nodes in the control flow graph and how to summarize this relation in a dominator tree. Section 4.2 introduces the *dominance frontier* mapping and gives an algorithm for its computation.

#### 4.1 Dominator Trees

Let X and Y be nodes in the control flow graph CFG of a program. If -X appears on every path from **Entry** to Y, then X dominates Y. Domination is both reflexive and transitive. If X dominates Y and  $X \neq Y$ , then X strictly

ACM Transactions on Programming Languages and Systems, Vol. 13, No. 4, October 1991

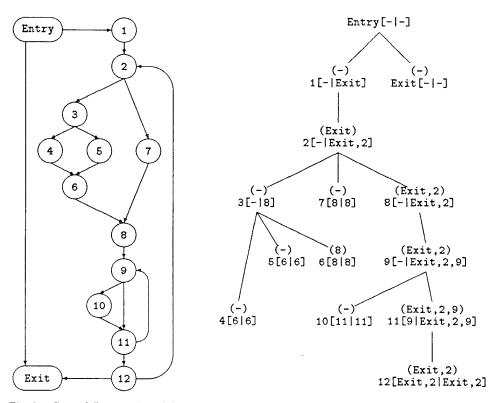


Fig. 9 Control flow graph and dominator tree of the simple program The sets of nodes listed in () and [] brackets summarize the dominance frontier calculation from Section 4.2. Each node X is annotated with two sets  $[DF_{local}(X) | DF(X)]$  and a third set  $(DF_{up}(X))$ .

dominates Y. In formulas, we write  $X \gg Y$  for strict domination and  $X \ge Y$  for domination. If X does not strictly dominate Y, we write  $X \gg Y$ . The immediate dominator of Y (denoted idom(Y)) is the closest strict dominator of Y on any path from **Entry** to Y. In a dominator tree, the children of a node X are all immediately dominated by X. The root of a dominator tree is **Entry**, and any node Y other than **Entry** has idom(Y) as its parent in the tree. The dominator tree for CFG from Figure 5 is shown in Figure 9. Let N and E be the numbers of nodes and edges in CFG. The dominator tree can be constructed in  $O(E\alpha(E, N))$  time [35] or (by a more difficult algorithm) in O(E) time [26]. For all practical purposes,  $\alpha(E, N)$  is a small constant,<sup>4</sup> so this paper will consider the dominator tree to have been found in linear time.

The dominator tree of *CFG* has exactly the same set of nodes as *CFG* but a very different set of edges. Here, the words *predecessor*, *successor*, and *path* always refer to *CFG*. The words *parent*, *child*, *ancestor*, and *descendant* always refer to the dominator tree.

<sup>&</sup>lt;sup>4</sup>Under the definition of  $\alpha$  used in analyzing the dominator tree algorithm [35, p. 123],  $N \leq E$  implies that  $\alpha(E, N) = 1$  when  $\log_2 N < 16$  and  $\alpha(E, N) = 2$  when  $16 \leq \log_2 N < 2^{16}$ .

ACM Transactions on Programming Languages and Systems, Vol. 13, No 4, October 1991

#### 4.2 Dominance Frontiers

The dominance frontier DF(X) of a CFG node X is the set of all CFG nodes Y such that X dominates a predecessor of Y but does not strictly dominate Y:

$$DF(X) = \{Y | (\exists P \in Pred(Y)) (X \ge P \text{ and } X \gg Y)\}.$$

Computing DF(X) directly from the definition would require searching much of the dominator-tree. The total time to compute DF(X) for all nodes X would be quadratic, even when the sets themselves are small. To compute the dominance frontier mapping in time linear in the size  $\sum_X |DF(X)|$  of the mapping, we define two intermediate sets  $DF_{local}$  and  $DF_{up}$  for each node such that the following equation holds:

$$DF(X) = DF_{local}(X) \cup \bigcup_{Z \in Children(X)} DF_{up}(Z).$$
(4)

Given any node X, some of the successors of X may contribute to DF(X). This local contribution  $DF_{local}(X)$  is defined by

$$DF_{local}(X) \stackrel{\text{def}}{=} \{ Y \in Succ(X) \mid X \gg Y \}$$

Given any node Z that is not the root **Entry** of the dominator tree, some of the nodes in DF(Z) may contribute to DF(idom(Z)). The contribution  $DF_{up}(Z)$  that Z passes up to idom(Z) is defined by

$$DF_{up}(Z) \stackrel{\text{def}}{=} \{Y \in DF(Z) \mid idom(Z) \gg Y\}.$$

LEMMA 1. The dominance frontier equation (4) is correct.

PROOF. Because dominance is reflexive,  $DF_{local}(X) \subseteq DF(X)$ . Because dominance is transitive, each child Z of X has  $DF_{up}(Z) \subseteq DF(X)$ . We must still show that everything in DF(X) has been accounted for. Suppose  $Y \in$ DF(X), and let  $U \to Y$  be an edge such that X dominates U but does not strictly dominate Y. If U = X, then  $Y \in DF_{local}(X)$ , and we are done. If  $U \neq X$ , on the other hand, then there is a child Z of X that dominates U but cannot strictly dominate Y because X does not strictly dominate Y. This implies that  $Y \in DF_{up}(Z)$ .  $\Box$ 

The intermediate sets can be computed with simple equality tests as follows:

LEMMA 2. For any node X,

$$DF_{local}(X) = \{Y \in Succ(X) \mid idom(Y) \neq X\}.$$

**PROOF.** We assume that  $Y \in Succ(X)$  and show that

$$(X \gg Y) \Leftrightarrow (idom(Y) = X)$$

The  $\Leftarrow$  part is true because the immediate dominator is defined to be a *strict* dominator. For the  $\Rightarrow$  part, suppose that X strictly dominates Y and, hence,

ACM Transactions on Programming Languages and Systems, Vol. 13, No. 4, October 1991.

466 • Ron Cytron et al.

```
for each X in a bottom-up traversal of the dominator tree do

DF(X) \leftarrow \emptyset

for each Y \in Succ(X) do

/*local*/ if idom(Y) \neq X then DF(X) \leftarrow DF(X) \cup \{Y\}

end

for each Z \in Children(X) do

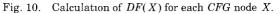
for each Y \in DF(Z) do

/*up*/ if idom(Y) \neq X then DF(X) \leftarrow DF(X) \cup \{Y\}

end

end

end
```



that some child V of X dominates Y. Then V appears on any path from **Entry** to Y that goes to X and then follows the edge  $X \to Y$ , so either V dominates X or V = Y. But V cannot dominate X, so V = Y and idom(Y) = idom(V) = X.  $\Box$ 

LEMMA 3. For any node X and any child Z of X in the dominator tree,

 $DF_{up}(Z) = \{ Y \in DF(Z) \mid idom(Y) \neq X \}.$ 

**PROOF.** We assume that  $Y \in DF(Z)$  and show that

 $(X \gg Y) \Leftrightarrow (idom(Y) = X).$ 

The  $\Leftarrow$  part is true because strict dominance is the transitive closure of immediate dominance. For the  $\Rightarrow$  part, suppose that X strictly dominates Y and, hence, that some child V of X dominates Y. Choose a predecessor U of Y such that Z dominates U. Then V appears on any path from Entry to Y that goes to U and then follows the edge  $U \rightarrow Y$ , so either V dominates U or V = Y. If V = Y, then idom(Y) = idom(V) = X, and we are done. Suppose that  $V \neq Y$  (and, hence, that V dominates U) and derive a contradiction. Only one child of X can dominate U, so V = Z and Z dominates Y. This contradicts the hypothesis that  $Y \in DF(Z)$ .  $\Box$ 

These results imply the correctness of the algorithm for computing the dominance frontiers given in Figure 10. The /\*local\*/ line effectively computes  $DF_{local}(X)$  on the fly and uses it in (4) without needing to devote storage to it. The /\*up\*/ line is similar for  $DF_{up}(Z)$ . We traverse the dominator tree bottom-up, visiting each node X only after visiting each of its children. To illustrate the working of this algorithm, we have annotated the dominator tree in Figure 9 with the information [] and () brackets.

THEOREM 1. The algorithm in Figure 10 is correct.

**PROOF.** Direct from the preceding lemmas.  $\Box$ 

Let CFG have N nodes and E edges. The loop over Succ(X) in Figure 10 examines each edge just once, so all executions of the /\*local\*/ line are

ACM Transactions on Programming Languages and Systems, Vol. 13, No. 4, October 1991.

complete in time O(E). Similarly, all executions of the /\*up\*/ line are complete in time O(size(DF)). The overall time is thus O(E + size(DF)), which amounts to a worst-case complexity of  $O(E + N^2)$ . However, Section 8 shows that, in practice, the size of the mapping DF is usually linear. We have implemented this algorithm and have observed that it is faster than the standard data-flow computations in the PTRAN compiler [2].

## 4.3 Relating Dominance Frontiers to Joins

We start by stating more formally the nonrecursive characterization of where the  $\phi$ -functions should be located. Given a set  $\mathscr{S}$  of CFG nodes, the set  $J(\mathscr{S})$ of *join* nodes is defined to be the set of all nodes Z such that there are two nonnull CFG paths that start at two distinct nodes in  $\mathscr{S}$  and converge at Z. The *iterated* join  $J^+(\mathscr{S})$  is the limit of the increasing sequence of sets of nodes

$$\begin{split} J_1 &= J(\mathscr{S});\\ J_{i+1} &= J(\mathscr{S} \cup J_i). \end{split}$$

In particular, if  $\mathscr{S}$  happens to be the set of assignment nodes for a variable V, then  $J^+(\mathscr{S})$  is the set of  $\phi$ -function nodes for V.

The join and iterated join operations map sets of nodes to sets of nodes. We extend the dominance frontier mapping from nodes to sets of nodes in the natural way:

$$DF(\mathscr{S}) = \bigcup_{X \in \mathscr{S}} DF(X).$$

As with join, the *iterated* dominance frontier  $DF^+(\mathcal{S})$  is the limit of the increasing sequence of sets of nodes

$$DF_{1} = DF(\mathscr{S});$$
$$DF_{i+1} = DF(\mathscr{S} \cup DF_{i}).$$

The actual computation of  $DF^+(\mathscr{S})$  is performed by the efficient worklist algorithm in Section 5.1; the formulation here is convenient for relating iterated dominance frontiers to iterated joins. If the set  $\mathscr{S}$  is the set of assignment nodes for a variable V, then we will show that

$$J^+(\mathscr{S}) = DF^+(\mathscr{S})$$

(this equation depends on the fact that **Entry** is in  $\mathscr{S}$ ) and, hence, that the location of the  $\phi$ -functions for V can be computed by the worklist algorithm for computing  $DF^+(\mathscr{S})$  that is given in Section 5.1.

The following lemmas do most of the work by relating dominance frontiers to joins:

LEMMA 4. For any nonnull path  $p: X \xrightarrow{+} Z$  in CFG, there is a node  $X' \in \{X\} \cup DF^+(\{X\})$  on p that dominates Z. Moreover, unless X dominates every node on p, the node X' can be chosen in  $DF^+(\{X\})$ .

**PROOF.** If X dominates every node on p, then we just choose X' = X to get all the claimed properties of X'. We may assume that some of the nodes

ACM Transactions on Programming Languages and Systems, Vol. 13, No. 4, October 1991.

on p are not dominated by X. Let the sequence of nodes on p be  $X = X_0, \ldots, X_J = Z$ . For the smallest i such that X does not dominate  $X_i$ , the predecessor  $X_{i-1}$  is dominated by X and so puts  $X_i$  into DF(X). Thus, there are choices of j with  $X_j \in DF^+(\{X\})$ . Consider  $X' = X_j$  for the largest j with  $X_j \in DF^+(\{X\})$ . We will show that  $X' \ge Z$ . Suppose not. Then j < J, and there is a first k with  $j < k \le J$  such that X' does not dominate  $X_k$ . The predecessor  $X_{k-1}$  is dominated by X' and so puts  $X_k$  into DF(X'). Thus,  $X_k \in DF(DF^+(\{X\})) = DF^+(\{X\})$ , contradicting the choice of j.  $\Box$ 

LEMMA 5. Let  $X \neq Y$  be two nodes in CFG, and suppose that nonnull paths  $p: X \xrightarrow{+} Z$  and  $q: Y \xrightarrow{+} Z$  in CFG converge at Z. Then  $Z \in DF^+(\{X\}) \cup DF^+(\{Y\})$ .

PROOF. We consider three cases that are obviously exhaustive. In the first two cases, we prove that  $Z \in DF^+(\{X\}) \cup DF^+(\{Y\})$ . Then we show that the first two cases are (unobviously) exhaustive because the third case leads to a contradiction. Let X' be from Lemma 4 for the path p, with the sequence of nodes  $X = X_0, \ldots, X_J = Z$ . Let Y' be from Lemma 4 for the path q, with the sequence of nodes  $Y = Y_0, \ldots, Y_K = Z$ .

*Case* 1. We suppose that X' is on q and show that  $Z \in DF^+(\{X\})$ . By the definition of convergence (specifically, (3) in Section 2), X' = Z. We may now assume that Z = X and X dominates every node on p. (Otherwise, Lemma 4 already asserts  $Z \in DF^+(\{X\})$ .) Because X dominates the predecessor  $X_{J-1}$  of Z but does not strictly dominate Z, we have  $Z \in DF(X) \subseteq DF^+(\{X\})$ .

Case 2. We suppose that Y' is on p, and show that  $Z \in DF^+(\{Y\})$ , reasoning just as in Case 1.

Case 3. We derive a contradiction from the suppositions that X' is not on q and Y' is not on p. Because  $X' \ge Z$  but X' is not on q,  $X' \gg Y_K = Z$  and, therefore, dominates all predecessors of  $Y_K$ . In particular,  $X' \ge Y_{K-1}$ . But  $X' \ne Y_{K-1}$ , so  $X' \gg Y_{K-1}$ , and we continue inductively to show that  $X' \gg Y_k$  for all k. In particular,  $X' \gg Y'$ . On the other hand, by similar reasoning from the supposition that  $Y' \ge Z$  but Y' is not on p, we can show that  $Y' \gg X'$ . Two nodes cannot strictly dominate each other, so Case 3 is impossible.  $\Box$ 

LEMMA 6. For any set  $\mathscr{G}$  of CFG nodes,  $J(\mathscr{G}) \subseteq DF^+(\mathscr{G})$ .

**PROOF.** We apply Lemma 5.  $\Box$ 

LEMMA 7. For any set  $\mathscr{S}$  of CFG nodes such that  $\operatorname{Entry} \in \mathscr{S}$ ,  $DF(\mathscr{S}) \subseteq J(\mathscr{S})$ .

**PROOF.** Consider any  $X \in \mathcal{S}$  and any  $Y \in DF(X)$ . There is a path from X to Y where all nodes before Y are dominated by X. There is also a path from **Entry** to Y where *none* of the nodes are dominated by X. The paths therefore converge at Y.  $\Box$ 

THEOREM 2. The set of nodes that need  $\phi$ -functions for any variable V is the iterated dominance frontier  $DF^+(\mathcal{S})$ , where  $\mathcal{S}$  is the set of nodes with assignments to V.

ACM Transactions on Programming Languages and Systems, Vol. 13, No. 4, October 1991

**PROOF.** By Lemma 6 and induction on i in the definition of  $J^+$ , we can show that

$$J^{+}(\mathscr{S}) \subseteq DF^{+}(\mathscr{S}). \tag{5}$$

The induction step is as follows:

$$egin{aligned} J_{i+1} &= Jig(\,\mathscr{S}\cup\,J_iig) \subseteq Jig(\,\mathscr{S}\cup\,DF^+ig(\,\mathscr{S}\,ig)ig) \ &\subseteq DF^+ig(\,\mathscr{S}\cup\,DF^+ig(\,\mathscr{S}\,ig)ig) = DF^+ig(\,\mathscr{S}\,ig)\,. \end{aligned}$$

The node Entry is in  $\mathcal{S}$ , so Lemma 7 and another induction yield

$$DF^+(\mathscr{S}) \subseteq J^+(\mathscr{S}). \tag{6}$$

The induction step is as follows:

$$DF_{i+1} = DF(\mathscr{G} \cup DF_i) \subseteq DF(\mathscr{G} \cup J^+(\mathscr{G}))$$
$$\subseteq J(\mathscr{G} \cup J^+(\mathscr{G})) = J^+(\mathscr{G}).$$

The set of nodes that need  $\phi$ -functions for V is precisely  $J^+(\mathscr{S})$ , so (5) and (6) prove the theorem.  $\Box$ 

## 5. CONSTRUCTION OF MINIMAL SSA FORM

5.1 Using Dominance Frontiers to Find Where  $\phi$ -Functions Are Needed

The algorithm in Figure 11 inserts trivial  $\phi$ -functions. The outer loop of this algorithm is performed once for each variable V in the program. Several data structures are used:

- -W is the worklist of CFG nodes being processed. In each iteration of this algorithm, W is initialized to the set  $\mathscr{A}(V)$  of nodes that contain assignments to V. Each node X in the worklist ensures that each node Y in DF(X) receives a  $\phi$ -function. Each iteration terminates when the worklist becomes empty.
- -Work(\*) is an array of flags, one flag for each node, where Work(X) indicates whether X has ever been added to W during the current iteration of the outer loop.
- -HasAlready(\*) is an array of flags, one for each node, where HasAlready(X) indicates whether a  $\phi$ -function for V has already been inserted at X.

The flags Work(X) and HasAlready(X) are independent. We need two flags because the property of assigning to V is independent of the property of needing a  $\phi$ -function for V. The flags could have been implemented with just the values **true** and **false**, but this would require additional record keeping to reset any **true** flags between iterations, without the expense of looping over all the nodes. It is simpler to devote an integer to each flag and to test flags by comparing them with the current iteration count.

Let each node  $\overline{X}$  have  $A_{orig}(X)$  original assignments to variables, where each ordinary assignment statement  $LHS \leftarrow RHS$  contributes the length of the tuple LHS to  $A_{orig}(X)$ . Counting assignments to variables is one of

ACM Transactions on Programming Languages and Systems, Vol. 13, No. 4, October 1991.

```
IterCount \leftarrow 0
for each node X do
    HasAlready(X) \leftarrow 0
    Work(X) \leftarrow 0
end
W \leftarrow \emptyset
for each variable \boldsymbol{V} do
    IterCount \leftarrow IterCount + 1
    for each X \in \mathcal{A}(V) do
        Work(X) \leftarrow IterCount
        W \leftarrow W \cup \{X\}
    end
    while W \neq \emptyset do
        take X from W
        for each Y \in DF(X) do
            if HasAlready(Y) < IterCount
                then do
                    place \langle V \leftarrow \phi(V, ..., V) \rangle at Y
                    HasAlready(Y) \leftarrow IterCount
                    if Work(Y) < IterCount
                        then do
                            Work(Y) \leftarrow IterCount
                            W \leftarrow W \cup \{Y\}
                        end
                end
        end
    end
end
```

Fig. 11. Placement of  $\phi$ -functions.

several measures of program size.<sup>5</sup> By this measure, the program expands from size  $A_{orig} = \sum_X A_{orig}(X)$  to size  $A_{tot} = \sum_X A_{tot}(X)$ , where each  $\phi$ function placed at X contributes 1 to  $A_{tot}(X) = A_{orig}(X) + A_{\phi}(X)$ . There is a similar expansion in the number of mentions of variables, from  $M_{orig} = \sum_X M_{orig}(X)$  to  $M_{tot} = \sum_X M_{tot}(X)$ , where each  $\phi$ -function placed at X contributes 1 plus the indegree of X to  $M_{tot}(X) = M_{orig}(X) + M_{\phi}(X)$ .

Placing a  $\phi$ -function at Y in Figure 11 has cost linear in the indegree of Y, so there is an  $O(\sum_X M_{\phi}(X))$  contribution to the running time from the work done when HasAlready(Y) < IterCount. Replacing mentions of variables will contribute at least  $O(M_{tot})$  to the running time of any SSA translation algorithm, so the cost of placement can be ignored in analyzing the contribution of Figure 11 to the  $O(\ldots)$  bound for the whole process. The O(N) cost of

 $<sup>^{5}</sup>$ The various measures relevant here are reviewed when the whole SSA translation process is summarized in Section 9 1.

ACM Transactions on Programming Languages and Systems, Vol. 13, No. 4, October 1991

initialization can be similarly ignored because it is subsumed by the cost of the dominance frontier calculation. What cannot be ignored is the cost of managing the worklist W. The statement **take** X from W in Figure 11 is performed  $A_{tot}(X)$  times, and each time incurs a cost linear in |DF(X)| because all  $Y \in DF(X)$  are polled. The contribution of Figure 11 to the running time of the whole process is therefore  $O(\sum_X (A_{tot}(X) \times |DF(X)|))$ . Sizing the output in the natural way as  $A_{tot}$ , we can also describe the contribution as  $O(A_{tot} \times avrgDF)$ , where the weighted average

$$avrgDF \stackrel{\text{def}}{=} \left( \sum_{X} \left( A_{tot}(X) \times |DF(X)| \right) \right) / \left( \sum_{X} A_{tot}(X) \right)$$
(7)

emphasizes the dominance frontiers of nodes with many assignments. As Section 8 shows, the dominance frontiers are small in practice, and Figure 11 is effectively  $O(A_{tot})$ . This, in turn, is effectively  $O(A_{orig})$ .

## 5.2 Renaming

The algorithm in Figure 12 renames all mentions of variables. New variables denoted  $V_i$ , where *i* is an integer, are generated for each variable *V*. Figure 12 begins a top-down traversal of the dominator tree by calling **SEARCH** at the root node **Entry**. The visit to a node processes the statements associated with the node in sequential order, starting with any  $\phi$ -functions that may have been inserted. The processing of a statement requires work for only those variables actually mentioned in the statement. In contrast with Figure 11, we need a loop over all variables only when we initialize two arrays among the following data structures:

- -S(\*) is an array of stacks, one stack for each variable V. The stacks can hold integers. The integer *i* at the top of S(V) is used to construct the variable  $V_i$  that should replace a use of V.
- -C(\*) is an array of integers, one for each variable V. The counter value C(V) tells how many assignments to V have been processed.
- -WhichPred(X, Y) is an integer telling which predecessor of Y in CFG is X. The *j*th operand of a  $\phi$ -function in Y corresponds to the *j*th predecessor of Y from the listing of the inedges of Y.
- -Each assignment statement A has the form

$$LHS(A) \leftarrow RHS(A)$$

where the right-hand side RHS(A) is a tuple of expressions and the left-hand side LHS(A) is a tuple of distinct target variables. These tuples change as mentions of variables are renamed, but the original target tuple is still remembered as oldLHS(A). To minimize notation, a conditional branch is treated as an ordinary assignment to a special variable whose value indicates which edge the branch should follow. A real implementation would recognize that a conditional branch involves a little less work than a genuine assignment: The LHS part of the processing can be omitted.

ACM Transactions on Programming Languages and Systems, Vol. 13, No. 4, October 1991

```
472
             Ron Cytron et al.
       •
for each variable V do
   C(V) \leftarrow 0
   S(V) \leftarrow \text{EmptyStack}
end
call SEARCH(Entry)
SEARCH(X) :
   for each statement A in X do
      if A is an ordinary assignment
         then
             for each variable V used in RHS(A) do
                replace use of V by use of V_i where i = Top(S(V))
             end
      for each V in LHS(A) do
         i \leftarrow C(V)
         replace V by new V_i in LHS(A)
         push i onto S(V)
          C(V) \leftarrow i + 1
      end
   end /* of first loop */
   for each Y \in Succ(X) do
      j \leftarrow WhichPred(Y, X)
      for each \phi-function F in Y do
         replace the j-th operand V in RHS(F) by V_i where i = Top(S(V))
      end
   end
   for each Y \in Children(X) do
      call SEARCH(Y)
   end
   for each assignment A in X do
      for each V in oldLHS(A) do
          pop S(V)
      end
   end
end SEARCH
```

F1g. 12 Renaming mentions of variables. The list of uses of  $V_i$  grows with each replacement of V by  $V_i$  in a RHS

The processing of an assignment statement A considers the mentions of variables in A. The simplest case is that of a target variable V in the tuple LHS(A). We need a new variable  $V_i$ . By keeping a count C(V) of the number of assignments to V that have already been processed, we can find an appropriate new variable by using i = C(V) and then incrementing C(V). To facilitate renaming uses of V in the future, we also push i (which identifies  $V_i$ ) onto a stack S(V) of (integers that identify) new variables replacing V.

ACM Transactions on Programming Languages and Systems, Vol 13, No 4, October 1991.

A subtler computation is needed for the right-hand side RHS(A). Consider any variable V used in RHS(A); that is, V appears in at least one of the expressions in the tuple. We want to replace V by  $V_i$ , where  $V_i$  is the target of the assignment that produces the value for V actually used in RHS(A). There are two subcases because A may be either an ordinary assignment or a  $\phi$ -function. Both subcases get  $V_i$  from the top of the stack S(V), but they inspect S(V) at different times in Figure 12. Lemma 10, introduced later in this section, shows that  $V_i$  is correctly chosen in both subcases.

The correctness proof for renaming depends on results from Section 4 and on three more lemmas. We start by showing that it makes sense to speak of "the" assignment to a variable in the transformed program.

LEMMA 8. Each new variable  $V_i$  in the transformed program is a target of exactly one assignment.

**PROOF.** Because the counter C(V) is incremented after processing each assignment to  $V_i$ , there can be at most one assignment to  $V_i$ . To show that there is at least one assignment to  $V_i$ , we consider the two ways  $V_i$  can be mentioned. If  $V_i$  is mentioned on the LHS on an assignment, then there is nothing more to show. If the value of  $V_i$  is used, on the other hand, then i = Top(S(V)) was true at the time when the algorithm renamed the old use of V to a use of  $V_i$ . At the earlier time when i was pushed onto S(V), it was pushed because an assignment to V had just been changed to an assignment to  $V_i$ .

A node X may contain assignments to the variable V that appeared in the original program or were introduced to receive the value of a  $\phi$ -function for V. Let TopAfter(V, X) denote the new variable in effect for V after all statements in node X have been considered by the first loop in Figure 12. Specifically, we consider the top of each stack S(V) at the end of this loop and define

$$TopAfter(V, X) \stackrel{\text{def}}{=} V, \quad \text{where} \quad i = Top(S(V)).$$

If there are no assignments to V in X, then the top-down traversal ensures that TopAfter(V, X) is inherited from the closest dominator of X that assigns to V.

LEMMA 9. For any variable V and any CFG edge  $X \rightarrow Y$  such that Y does not have a  $\phi$ -function for V,

$$TopAfter(V, X) = TopAfter(V, idom(Y)).$$
(8)

**PROOF.** We may assume that  $X \neq idom(Y)$ . Because Y does not have a  $\phi$ -function for V, if a node Z has  $Y \in DF(Z)$ , then Z does not assign to a new variable derived from V. We use this fact twice below.

By Lemma 2,  $Y \in DF_{local}(X) \subseteq DF(X)$ , and, thus, X does not assign to a new variable derived from V. Let U be the first node in the sequence  $idom(X), idom(idom(X)), \ldots$  that assigns to such a variable. Then

$$TopAfter(V, X) = TopAfter(V, U).$$
(9)

ACM Transactions on Programming Languages and Systems, Vol. 13, No. 4, October 1991.

Because U assigns to a new variable derived from V, it follows that  $Y \notin DF(U)$ . But U dominates a predecessor of Y, so U strictly dominates Y. For any Z with  $U \gg Z \ge idom(Y)$ , we get  $Z \ge X$  because  $Z \gg Y$  and there is an edge  $X \to Y$ . By the choice of  $U, U \gg Z \ge X$  implies that Z does not assign to a new variable derived from V. Therefore,

$$TopAfter(V, U) = TopAfter(V, idom(Y)),$$

and (8) follows from (9).  $\Box$ 

The preceding lemma helps establish Condition (3) in the definition of SSA form, but first we must extend TopAfter so as to specify which new variable corresponds to V just before and just after each statement A. There is one iteration of the first loop in Figure 12 for A. We consider the top of each stack just before and just after this iteration to define

 $TopBefore(V, A) \stackrel{\text{def}}{=} V_i$  where i = Top(S(V)) before processing A;  $TopAfter(V, A) \stackrel{\text{def}}{=} V_i$  where i = Top(S(V)) after processing A.

In particular, if A happens to be the last statement in block X, then TopAfter(V, A) = TopAfter(V, X). If, on the other hand, A is followed by another statement B, then TopAfter(V, A) = TopBefore(V, B).

LEMMA 10. Consider any control flow path in the transformed program and the same path in the original program. Consider any variable V and any occurrence of a statement A along the path. If A is from the original program, then the value of V just before executing A in the original program is the same as the value of TopBefore(V, A) just before executing A in the transformed program.

**PROOF.** We use induction along the path. We consider the *k*th statement executed along the path and assume that, for all j < k, the *j*th statement *T* is either not from the original program<sup>6</sup> or has each variable *V* agreeing with *TopBefore*(*V*, *T*) just before *T*. We assume that the *k*th statement *A* is from the original program and show that *V* agrees with *TopBefore*(*V*, *A*) just before *A*.

Case 1. Suppose that A is not the first original statement in its basic block Y. Let T be the statement just before A in Y. By the induction hypothesis and the semantics of assignment, V agrees with TopAfter(V, T) just after T. Thus, V agrees with TopBefore(V, A) just before A.

Case 2. Suppose that A is the first original statement in its basic block Y. Let  $X \to Y$  be the edge followed by the control path. We claim that V agrees with TopAfter(V, X) when control flows along this edge.

If X = Entry, then TopAfter(V, X) is  $V_0$  and does hold the entry value of V. If  $X \neq \text{Entry}$ , let T be the last statement in X. By the induction hypothesis and the semantics of assignment, V agrees with TopAfter(V, T)

<sup>&</sup>lt;sup>6</sup>It could be a nominal **Entry** assignment or a  $\phi$ -function.

ACM Transactions on Programming Languages and Systems, Vol 13, No. 4, October 1991.

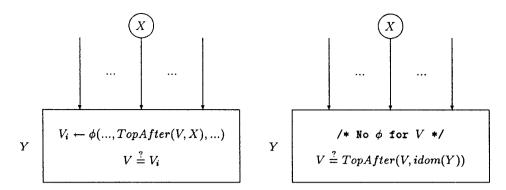


Fig. 13. In the proof of Lemma 10, the node Y may or may not have a  $\phi$ -function for V.

just after T and, hence, with TopAfter(V, X) when control flows along  $X \rightarrow Y$ .

We must still bridge the gap between knowing that V agrees with TopAfter(V, X) along  $X \to Y$  and knowing that V agrees with TopBefore(V, A) just before doing A in Y. As Figure 13 illustrates, there may or may not be a  $\phi$ -function for V ahead of A in the transformed program.

Case 2.1. Suppose that V has a  $\phi$ -function  $V_i \leftarrow \phi(\ldots)$  in Y. The  $\phi$  operand corresponding to  $X \rightarrow Y$  is TopAfter(V, X), thanks to the loop over successors of X in Figure 12. This is the operand whose value is assigned to  $V_i$ , which is TopBefore(V, A). Thus, V agrees with TopBefore(V, A) just before doing A in Y.

Case 2.2. Suppose that V does not have a  $\phi$ -function in Y. By Lemma 9, V agrees with TopAfter(V, X) = TopAfter(V, idom(Y)) = TopBefore(V, A) just before doing A in Y.  $\Box$ 

THEOREM 3. Any program can be put into minimal SSA form by computing the dominance frontiers and then applying the algorithms in Figure 11 and Figure 12. Let  $A_{tot}$  be the total number of assignments to variables in the resulting program.<sup>7</sup> Let  $M_{tot}$  be the total number of mentions of variables in the resulting program. Let E be the number of edges in CFG. Let avrgDF be the weighted average (7) of dominance frontier sizes. Then the running time of the whole process is

$$O\Big(E + \sum_{X} |DF(X)| + (A_{tot} \times avrgDF) + M_{tot}\Big).$$

**PROOF.** Figure 11 places the  $\phi$ -functions for V at the nodes in the iterated dominance frontier  $DF^+(\mathcal{S})$ , where  $\mathcal{S}$  is the set of assignments to V in the original program. By Theorem 2,  $DF^+(\mathcal{S})$  is the set of nodes that need

<sup>&</sup>lt;sup>7</sup>Each ordinary assignment  $LHS \leftarrow RHS$  contributes the length of the tuple LHS to  $A_{tot}$ , and each  $\phi$ -function contributes 1 to  $A_{tot}$ .

ACM Transactions on Programming Languages and Systems, Vol. 13, No. 4, October 1991.

#### • Ron Cytron et al.

 $\phi$ -functions for V, so we have obtained Condition (1) in the definition of translation to SSA form with the fewest possible  $\phi$ -functions. We must still show that renaming is done correctly by Figure 12. Condition (2) in the definition follows from Lemma 8. Condition (3) follows from Lemma 10.

Let N be the number of nodes in CFG. The dominator tree has O(N) edges, and Figure 12 runs in  $O(N + E + M_{tot})$  time. The N + E term is subsumed by the  $O(E + \sum_X |DF(X)|)$  cost of computing the dominance frontiers, so Figure 12 contributes  $O(M_{tot})$ . As explained at the end of Section 5.1, Figure 11 contributes  $O(A_{tot} \times avrgDF)$ .  $\Box$ 

## 6. CONSTRUCTION OF CONTROL DEPENDENCES

In this section we show that control dependences [24] are essentially the dominance frontiers in the *reverse* graph of the control flow graph. Let X and Y be nodes in *CFG*. If X appears on every path from Y to **Exit**, then X postdominates Y.<sup>8</sup> Like the dominator relation, the postdominator relation is reflexive and transitive. If X postdominates Y but  $X \neq Y$ , then X strictly postdominator of Y. The *immediate postdominator* of Y is the closest strict postdominator of Y on any path from Y to **Exit**. In a postdominator tree, the children of a node X are all immediately postdominated by X.

A CFG node Y is control dependent on a CFG node X if both of the following hold:

- (1) There is a nonnull path  $p: X \xrightarrow{+} Y$  such that Y postdominates every node after X on p.
- (2) The node Y does not strictly postdominate the node X.

In other words, there is some edge from X that definitely causes Y to execute, and there is also some path from X that avoids executing Y. We associate with this control dependence from X to Y the label on the control flow edge from X that causes Y to execute. Our definition of control dependence here can easily be shown to be equivalent to the original definition [24].

LEMMA 11. Let X and Y be CFG nodes. Then Y postdominates a successor of X if and only if (iff) there is a nonnull path  $p: X \xrightarrow{+} Y$  such that Y postdominates every node after X on p.

**PROOF.** Suppose that Y postdominates a successor U of X. Choose any path q from U to **Exit**. Then Y appears on q. Let r be the initial segment of q that reaches the first appearance of Y on q. For any node V on r, we can get from U to **Exit** by following r to V and then by taking any path from V to **Exit**. Because Y postdominates U but does not appear before the end of r, Y must postdominate V as well. Let p be the path that starts with the edge  $X \to U$  and then proceeds along r. Then  $p: X \xrightarrow{+} Y$  and Y postdominates every node after X on p.

<sup>&</sup>lt;sup>8</sup>The postdominance relation in [24] is irreflexive, whereas the definition we use here is reflexive. The two relations are identical on pairs of distinct elements. We choose the reflexive definition here to make postdominance the dual of the dominance relation.

ACM Transactions on Programming Languages and Systems, Vol. 13, No. 4, October 1991.

```
build RCFG

build dominator tree for RCFG

apply the algorithm in Figure 10 to find the

dominance frontier mapping RDF for RCFG

for each node X do CD(X) \leftarrow \emptyset end

for each node Y do

for each X \in RDF(Y) do

CD(X) \leftarrow CD(X) \cup \{Y\}

end

end
```

Fig. 14. Algorithm for computing the set CD(X) of nodes that are control dependent on X.

Node	CD(Node)
Entry	1,2,8,9,11,12
1	
2	3,6,7
3	4,5
4	
5	
6	
7	
8	
9	10
10	
11	9,11
12	2,8,9,11,12

Fig. 15. Control dependences of the program in Figure 5.

477

Conversely, given a path p with these properties, let U be the first node after X on p. Then U is a successor of X and Y postdominates U.  $\Box$ 

The reverse control flow graph RCFG has the same nodes as the control flow graph CFG, but has an edge  $Y \rightarrow X$  for each edge  $X \rightarrow Y$  in CFG. The roles of **Entry** and **Exit** are also reversed. The postdominator relation on CFG is the dominator relation on RCFG.

COROLLARY 1. Let X and Y be nodes in CFG. Then Y is control dependent on X in CFG iff  $X \in DF(Y)$  in RCFG.

**PROOF.** Using Lemma 11 to simplify the first condition in the definition of control dependence, we find that Y is control dependent on X iff Y postdominates a successor of X but does not strictly postdominate X. In *RCFG* this means that Y dominates a predecessor of X but does not strictly dominate X; that is,  $X \in DF(Y)$ .  $\Box$ 

Figure 14 applies this result to the computation of control dependences. After building the dominator tree for RCFG by the standard method [35] in time  $O(E\alpha(E, N))$ , we spend O(size(RDF)) finding dominance frontiers and then inverting them. The total time is thus O(E + size(RDF)) for all

ACM Transactions on Programming Languages and Systems, Vol. 13, No 4, October 1991

## • Ron Cytron et al.

practical purposes. By applying the algorithm in Figure 14 to the control flow graph in Figure 5, we obtain the control dependences in Figure 15. Note that the edge from **Entry** to **Exit** was added to CFG so that the control dependence relation, viewed as a graph, would be rooted at **Entry**.

## 7. TRANSLATING FROM SSA FORM

Many powerful analysis and transformation techniques can be applied to programs in SSA form. Eventually, however, a program must be executed. The  $\phi$ -functions have precise semantics, but they are generally not represented in existing target machines. This section describes how to translate out of SSA form by replacing each  $\phi$ -function with some ordinary assignments. Naive translation could yield inefficient object code, but efficient code can be generated if two already useful optimizations are applied: dead code elimination and storage allocation by coloring.

Naively, a k-input  $\phi$ -function at entrance to a node X can be replaced by k ordinary assignments, one at the end of each control flow predecessor of X. This is always correct, but these ordinary assignments sometimes perform a good deal of useless work. If the naive replacement is preceded by dead code elimination and then followed by coloring, however, the resulting code is efficient.

## 7.1 Dead Code Elimination

The original source program may have *dead code* (i.e., code that has no effect on any program output). Some of the intermediate steps in compilation (such as procedure integration) may also introduce dead code. Code that once was live may become dead in the course of optimization. With so many possible sources for dead code, it is natural to perform (or repeat) dead code elimination late in the optimization process, rather than burden many intermediate steps with concerns about dead code.

Translation to SSA form is one of the compilation steps that may introduce dead code. Suppose that V is assigned and then used along each branch of an **if...then...else...**, but that V is never used after the join point. The original assignments to V are live, but the added assignment by the  $\phi$ -function is dead. Often, such dead  $\phi$ -functions are useful, as in the equivalencing and redundancy elimination algorithms that are based on SSA form [5, 43]. One such use is shown in Figure 16. Although others have avoided placement of dead  $\phi$ -functions to increase optimization opportunities.

There are many different definitions of dead code in the literature. Dead code is sometimes defined to be unreachable code and sometimes defined (as it is here) to be ineffectual code. In both cases, it is desirable to use the broadest possible definition, subject to the correctness condition that "dead" code really can be safely removed.<sup>9</sup> A procedural version of the definition is

<sup>&</sup>lt;sup>9</sup>The definition used here is broader than the usual one [1, p 595] and similar to that of "faint" variables [25, p. 489].

ACM Transactions on Programming Languages and Systems, Vol. 13, No. 4, October 1991

```
if P<sub>1</sub>
                                                                                         if P<sub>1</sub>
      then do
                                                                                               then do
            Y_1 \leftarrow 1
                                                                                                       Y_1 \leftarrow 1
            use of Y<sub>1</sub>
                                                                                                       use of Y<sub>1</sub>
      end
                                                                                               end
      else do
                                                                                               else do
            Y_2 \leftarrow X_1
                                                                                                       Y_2 \leftarrow X_1
            use of Y2
                                                                                                       use of Y2
      end
                                                                                               end
\mathbf{Y}_3 \leftarrow \phi(\mathbf{Y}_1, \mathbf{Y}_2)
                                                                                         \mathbf{Y}_3 \leftarrow \phi(\mathbf{Y}_1, \mathbf{Y}_2)
       . . .
if P<sub>1</sub>
      then Z_1 \leftarrow 1
      else Z_2 \leftarrow X_1
Z_3 \leftarrow \phi(Z_1, Z_2)
use of Z<sub>3</sub>
                                                                                         use of Y3
```

Fig. 16. On the left is an unoptimized program containing a dead  $\phi$ -function that assigns to  $\mathbf{Y}_3$ . The value numbering technique in [5] can determine that  $\mathbf{Y}_3$  and  $\mathbf{Z}_3$  have the same value. Thus,  $\mathbf{Z}_3$  and many of the computations that produce it can be eliminated. The dead  $\phi$ -function is brought to life by using  $\mathbf{Y}_3$  in place of  $\mathbf{Z}_3$ .

more intuitive than a recursive version, so we prefer the procedural style. Initially, all statements are tentatively marked *dead*. Some statements, however, need to be marked *live* because of the conditions listed below. Marking these statements live may cause others to be marked live. When the natural worklist eventually empties, any statements that are still marked dead are truly dead and can be safely removed from the code.

A statement is marked live iff at least one of the following holds:

- (1) The statement is one that should be assumed to affect program output, such as an I/O statement, an assignment to a reference parameter, or a call to a routine that may have side effects.
- (2) The statement is an assignment statement, and there are statements already marked live that use some of its outputs.
- (3) The statement is a conditional branch, and there are statements already marked live that are control dependent on this conditional branch.

Several published algorithms eliminate dead code in the narrower sense that requires every conditional branch to be marked live [30, 31, 38].<sup>10</sup> Our algorithm, given in Figure 17, goes one step further in eliminating dead conditional branches. (An unpublished algorithm by R. Paige does this also.)

<sup>&</sup>lt;sup>10</sup>The more readily accessible [31] contains a typographical error; the earlier technical report [30] should be consulted for the correct version.

ACM Transactions on Programming Languages and Systems, Vol. 13, No. 4, October 1991.

```
for each statement S do
   if S \in PreLive
       then Live(S) \leftarrow true
       else Live(S) \leftarrow false
end
WorkList \leftarrow PreLive
while (WorkList \neq \emptyset) do
   take S from WorkList
   for each D \in Definers(S) do
       if Live(D) = false
           then do
              Live(D) \leftarrow true
              WorkList \leftarrow WorkList \cup \{ D \}
           end
    end
   for each block B in CD^{-1}(Block(S)) do
       if Live(Last(B)) = false
           then do
              Live(Last(B)) \leftarrow true
              WorkList \leftarrow WorkList \cup \{ Last(B) \}
           end
    end
end
for each statement S do
    if Live(S) = false
       then delete S from Block(S)
end
             Fig. 17 Dead code elimination
```

C C

The following data structures are used:

- -Live(S) indicates that statement S is live.
- -PreLive is the set of statements whose execution is initially assumed to affect program output. Statements that result in I/O or side effects outside the current procedure scope are typically included.
- *WorkList* is a list of statements whose liveness has been recently discovered.
- -Definers(S) is the set of statements that provide values used by statement S.
- -Last(B) is the statement that terminates basic block B.
- -Block(S) is the basic block containing statement S.
- -ipdom(B) is the basic block that immediately postdominates block B.

ACM Transactions on Programming Languages and Systems, Vol 13, No. 4, October 1991

 $-CD^{-1}(B)$  is the set of nodes that are control dependence predecessors of the node corresponding to block *B*. This is the same as RDF(B) in Figure 14.

After the algorithm discovers the live statements, all those still not marked live are deleted.<sup>11</sup> Other optimizations (such as code motion) may leave empty blocks, so there is already ample reason for a late optimization to remove them. The empty blocks left by dead code elimination can be removed along with any other empty blocks.

The fact that statements are considered dead until marked live is crucial for condition (2). Statements that depend (transitively) on themselves are never marked live unless required by some other live statement. Condition (3) is handled by the loop over  $CD^{-1}(Block(S))$ . A basic block whose termination controls a block with live statements is itself live.

#### 7.2 Allocation by Coloring

At first, it might seem possible simply to map all occurrences of  $V_i$  back to Vand to delete all of the  $\phi$ -functions. However, the new variables introduced by translation to SSA form cannot always be eliminated, because optimizations may have capitalized on the storage independence of the new variables. The useful persistence of the new variables introduced by translation to SSA form can be illustrated by the code motion example in Figure 18. The source code (Figure 18a) assigns to V twice and uses it twice. The SSA form (Figure 18b) can be optimized by moving the invariant assignment out of the loop, yielding a program with separate variables for separate purposes (Figure 18c). The dead assignment to  $V_3$  will be eliminated. These optimizations leave a region in the program where  $V_1$  and  $V_2$  are simultaneously live. Thus, both variables are required: The original variable V cannot substitute for both renamed variables.

Any graph coloring algorithm [12, 13, 17, 18, 21] can be used to reduce the number of variables needed and thereby can remove most of the associated assignment statements. The choice of coloring technique should be guided by the eventual use of the output. If the goal is to produce readable source code, then it is desirable to consider each original variable V separately, coloring just the SSA variables derived from V. If the goal is machine code, then all of the SSA variables should be considered at once. In both cases, the process of coloring changes most of the assignments that were inserted to model the  $\phi$ -functions into identity assignments, that is, assignments of the form  $V \leftarrow V$ . These identity assignments can all be deleted.

Storage savings are especially noticeable for arrays. If optimization does not perturb the order of the first two statements in Figure 7, then arrays  $A_8$  and  $A_9$  can be assigned the same color and, hence, can share the same storage. The array  $A_9$  is then assigned an **Update** from an identically colored array. Such operations can be implemented inexpensively by

<sup>&</sup>lt;sup>11</sup>A conditional branch can be deleted by transforming it to an unconditional branch to any one of its prior targets.

ACM Transactions on Programming Languages and Systems, Vol. 13, No. 4, October 1991.

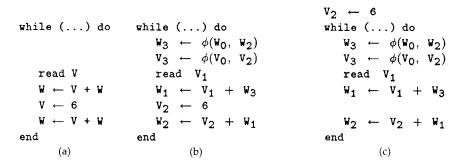


Fig 18. Program that really uses two instances for a variable after code motion. (a) Source program; (b) unoptimized SSA form; (c) result of code motion.

assigning to just one component if the arrays share storage. In particular, the actual operation performed by **HiddenUpdate** is always of this form.

## 8. ANALYSIS AND MEASUREMENTS

The number of nodes that contain  $\phi$ -functions for a variable V is a function of the program control flow structure and the assignments to V. Program structure alone determines dominance frontiers and the number of control dependences. It is possible that dominance frontiers may be larger than necessary for computing  $\phi$ -function locations for some programs, since the actual assignments are not taken into account. In this section we prove that the size of the dominance frontiers is linear in the size of the program when control flow branching is restricted to **if-then-else** constructs and **while-do** loops. (We assume that expressions and predicates perform no internal branching.) Such programs can be described by the grammar given in Figure 19. We also give experimental results that suggest that the behavior is linear for actual programs.

THEOREM 4. For programs comprised of straight-line code, if-then-else, and while-do constructs, the dominance frontier of any CFG node contains at most two nodes.

**PROOF.** Consider a top-down parse of a program using the grammar shown in Figure 19. Initially, we have a single  $\langle \mathbf{program} \rangle$  node in the parse tree and a control flow graph *CFG* with two nodes and one edge: **Entry**  $\rightarrow$  **Exit**. The initial dominance frontiers are  $DF(\mathbf{Entry}) = \emptyset = DF(\mathbf{Exit})$ . For each production, we consider the associated changes to *CFG* and to the dominance frontiers of nodes. When a production expands a nonterminal parse tree node S, a new subgraph is inserted into *CFG* in place of S. In this new subgraph, each node corresponds to a symbol on the right-hand side of the production.

We will show that applying any of the productions preserves the following invariants:

-Each *CFG* node *S* corresponding to an unexpanded  $\langle$ **statement** $\rangle$  symbol has at most one node in its dominance frontier.

ACM Transactions on Programming Languages and Systems, Vol. 13, No. 4, October 1991

483

<program></program>	::= <statement></statement>	(1)
<statement></statement>	::= <statement><statement></statement></statement>	(2)
<statement></statement>	::= if <predicate></predicate>	(3)
	then <statement></statement>	
	<pre>else <statement></statement></pre>	
<statement></statement>	::= while <predicate></predicate>	(4)
	do <statement></statement>	
<statement></statement>	::= <variable> <math>\leftarrow</math> <expression></expression></variable>	(5)
	Fig. 19. Grammar for control structures.	

-Each CFG node T corresponding to a terminal symbol has at most two nodes in its dominance frontier.

We consider the productions in turn.

- (1) This production adds a CFG node S and edges  $Entry \rightarrow S \rightarrow Exit$ , yielding  $DF(S) = \{Exit\}$ .
- (2) When this production is applied, a CFG node S is replaced by two nodes  $S_1$  and  $S_2$ . Edges previously entering and leaving S now enter  $S_1$  and leave  $S_2$ . A single edge is inserted from  $S_1$  to  $S_2$ . Although the control flow graph has changed, consider how this production affects the dominator tree: Nodes  $S_1$  and  $S_2$  dominate all nodes that were dominated by S; additionally,  $S_1$  dominates  $S_2$ . Thus, we have  $DF(S_1) = DF(S) = DF(S_2)$ .
- (3) When this production is applied, a CFG node S is replaced by nodes  $T_{if}$ ,  $S_{then}$ ,  $S_{else}$ , and  $T_{endif}$ . Edges previously entering and leaving S now enter  $T_{if}$  and leave  $T_{endif}$ . Edges are inserted from  $T_{if}$  to both  $S_{then}$  and  $S_{else}$ ; edges are also inserted from  $S_{then}$  and  $S_{else}$  to  $T_{endif}$ . In the dominator tree,  $T_{if}$  and  $T_{endif}$  both dominate all nodes that were dominated by S. Additionally,  $T_{if}$  dominates  $S_{then}$  and  $S_{else}$ . By the argument made for production (2), we have  $DF(T_{if}) = DF(S) = DF(T_{endif})$ . Now consider nodes  $S_{then}$  and  $S_{else}$ . From the definition of a dominance frontier, we obtain  $DF(S_{then}) = DF(S_{else}) = \{T_{endif}\}$ .
- (4) When this production is applied, a *CFG* node *S* is replaced by nodes  $T_{while}$  and  $S_{do}$ . All edges previously associated with node *S* are now associated with node  $T_{while}$ . Edges are inserted from  $T_{while}$  to  $S_{do}$  and from  $S_{do}$  to  $T_{while}$ . Node  $T_{while}$  dominates all nodes that were dominated by node *S*. Additionally,  $T_{while}$  dominates  $S_{do}$ . Thus, we have  $DF(T_{while}) = DF(S) \cup \{T_{while}\}$  and  $DF(S_{do}) = \{T_{while}\}$ .
- (5) After application of this production, the new control flow graph is isomorphic to the old graph.  $\Box$

COROLLARY 2. For programs comprised of straight-line code, if-then-else, and while-do constructs, every node is control dependent on at most two nodes.

PROOF. Consider a program P composed of the allowed constructs and its associated control flow graph CFG. The reverse control flow graph RCFG is

ACM Transactions on Programming Languages and Systems, Vol. 13, No. 4, October 1991.

	Statements in all procedures	Statements per procedure			
Package name		Min	Median	Max	Description
EISPACK	7,034	22	89	327	Dense matrix eigenvectors and values
FLO52	2,054	9	54	351	Flow past an airfoil
SPICE	14,093	8	43	753	Circuit simulation
Totals	23,181	8	55	753	221 FORTRAN procedures

Table I. Summary Statistics of Our Experiment

itself a structured control flow graph for some program P'. For all Y in *RCFG*, DF(Y) contains at most two nodes by Theorem 4. By Corollary 1, Y is then control dependent on at most two nodes.

Unfortunately, these linearity results do not hold for all program structures. In particular, consider the nest of **repeat-until** loops illustrated in Figure 5. For each loop, the dominance frontier of the entrance to that loop includes each of the entrances to surrounding loops. For *n* nested loops, this leads to a dominance frontier mapping whose total size is  $\Theta(n^2)$ , yet each variable needs at most  $O(n) \phi$ -functions. Most of the dominance frontier mapping is not actually used in placing  $\phi$ -functions, so it seems that the computation of dominance frontiers might take excessive time with respect to the resulting number of actual  $\phi$ -functions. We therefore wish to measure the number of dominance frontier nodes as a function of program size over a diverse set of programs.

We implemented our algorithms for constructing dominance frontiers and placing  $\phi$ -functions in the PTRAN system, which already offered the required local data flow and control flow analysis [2]. We ran these algorithms on 61 library procedures from EISPACK [46] and 160 procedures from two "Perfect" [39] benchmarks. Some summary statistics of these procedures are shown in Table I. These FORTRAN programs were chosen because they contain irreducible intervals and other unstructured constructs. As the plot in Figure 20 shows, the size of the dominance frontier mapping appears to vary linearly with program size. The ratio of these sizes ranged from 0.6 (the **Entry** node has an empty dominance frontier) to 2.1.

For the programs we tested, the plot in Figure 21 shows that the number of  $\phi$ -functions is also linear in the size of the original program. The ratio of these sizes ranged from 0.5 to 5.2. The largest ratio occurred for a procedure of only 12 statements, and 95 percent of the procedures had a ratio under 2.3. All but one of the remaining procedures contained fewer than 60 statements. Finally, the plot in Figure 22 shows that the size of the control dependence graph is linear in the size of the original program. The ratio of these sizes ranged from 0.6 to 2.4, which is very close to the range of ratios for dominance frontiers.

The ratio avrgDF (defined by (7) in Section 5.1) measures the cost of placing  $\phi$ -functions relative to the number of assignments in the resulting

ACM Transactions on Programming Languages and Systems, Vol. 13, No. 4, October 1991

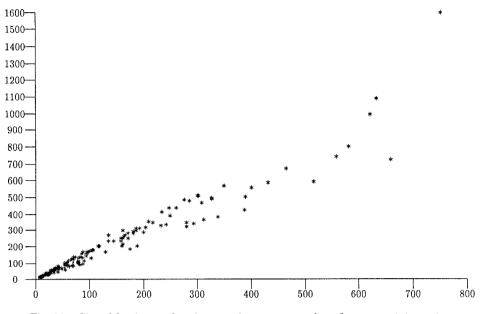
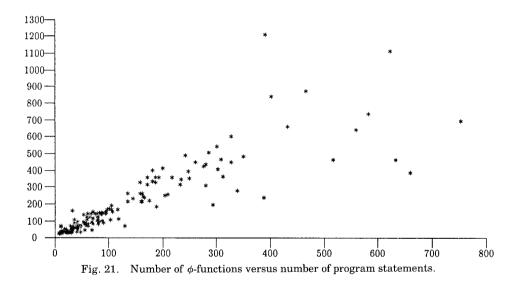


Fig. 20. Size of dominance frontier mapping versus number of program statements.



SSA form program. This ratio varied from 1 to 2, with median 1.3. There was no correlation with program size.

We also measured the expansion  $A_{tot}/A_{orig}$  in the number of assignments when translating to SSA form. This ratio varied from 1.3 to 3.8. Finally, we measured the expansion  $M_{tot}/M_{orig}$  in the number of mentions (assignments

ACM Transactions on Programming Languages and Systems, Vol. 13, No. 4, October 1991.

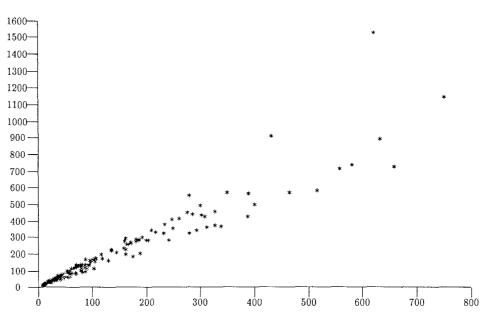


Fig. 22. Size of control dependence graph versus number of program statements.

or uses) of variables when translating to SSA form. This ratio varied from 1.6 to 6.2. For both of these ratios, there was no correlation with program size.

9. DISCUSSION

9.1 Summary of Algorithms and Time Bounds

The conversion to SSA form is done in three steps:

- (1) The dominance frontier mapping is constructed from the control flow graph CFG (Section 4.2). Let CFG have N nodes and E edges. Let DF be the mapping from nodes to their dominance frontiers. The time to compute the dominator tree and then the dominance frontiers in CFG is  $O(E + \sum_X |DF(X)|)$ .
- (2) Using the dominance frontiers, the locations of the  $\phi$ -functions for each variable in the original program are determined (Section 5.1). Let  $A_{tot}$  be the *total* number of assignments to variables in the resulting program, where each ordinary assignment statement  $LHS \leftarrow RHS$  contributes the length of the tuple LHS to  $A_{tot}$ , and each  $\phi$ -function contributes 1 to  $A_{tot}$ . Placing  $\phi$ -functions contributes  $O(A_{tot} \times avrgDF)$  to the overall time, where avrgDF is the weighted average (7) of the sizes |DF(X)|.
- (3) The variables are renamed (Section 5.2). Let  $M_{tot}$  be the total number of mentions of variables in the resulting program. Renaming contributes  $O(M_{tot})$  to the overall time.

To state the time bounds in terms of fewer parameters, let the overall size R of the original program be the maximum of the relevant numbers: N

ACM Transactions on Programming Languages and Systems, Vol 13, No 4, October 1991

nodes, E edges,  $A_{orig}$  original assignments to variables, and  $M_{orig}$  original mentions of variables. In the worst case,  $avrgDF = \Omega(N) = \Omega(R)$ , and k ordinary assignments can require  $\Omega(kR)$  insertions of  $\phi$ -functions. Thus,  $A_{tot} = \Omega(R^2)$  at worst. In the worst case, a  $\phi$ -function has  $\Omega(R)$  operands. Thus,  $M_{tot} = \Omega(R^3)$  at worst. The one-parameter worst-case time bounds are thus  $O(R^2)$  for finding dominance frontiers and  $O(R^3)$  for translation to SSA form.

However, the data in Section 8 suggest that the entire translation to SSA form will be linear in practice. The dominance frontier of each node in *CFG* is small, as is the number of  $\phi$ -functions added for each variable. In effect, *avrgDF* is constant,  $A_{tot} = O(A_{orig})$ , and  $M_{tot} = O(M_{orig})$ . The entire translation process is effectively O(R).

Control dependences are read off from the dominance frontiers in the reverse graph RCFG (Section 6) in time O(E + size(RDF)). Since the size of RDF is the size of the output of the control dependence calculation, this algorithm is linear in the size of the output. The only quadratic behavior is caused by the output being  $\Omega(R^2)$  in the worst case. The data in Section 8 suggest that the control dependence calculation is effectively O(R).

## 9.2 Related Work

Minimal SSA form is a refinement of Shapiro and Saint's [45] notion of a pseudoassignment. The *pseudoassignment nodes* for V are exactly the nodes that need  $\phi$ -functions for V. A closer precursor [22] of SSA form associated new names for V with pseudoassignment nodes and inserted assignments from one new name to another. Without explicit  $\phi$ -functions, however, it was difficult to manage the new names or reason about the flow of values.

Suppose the control flow graph CFG has N nodes and E edges for a program with Q variables. One algorithm [41] requires  $O(E\alpha(E, N))$  bit vector operations (where each vector is of length Q) to find all of the pseudoassignments. A simpler algorithm [43] for reducible programs computes SSA form in time  $O(E \times Q)$ . With lengths of bit vectors taken into account, both of these algorithms are essentially  $O(R^2)$  on programs of size R, and the simpler algorithm sometimes inserts extraneous  $\phi$ -functions. The method presented here is  $O(R^3)$  at worst, but Section 8 gives evidence that it is O(R) in practice. The earlier  $O(R^2)$  algorithms have no provision for running faster in typical cases; they appear to be intrinsically quadratic.

For CFG with N nodes and E edges, previous general control dependence algorithms [24] can take quadratic time in (N + E). This analysis is based on the worst-case  $\Omega(N)$  depth of the (post)dominator tree [24, p. 326]. Section 6 shows that control dependences can be determined by computing dominance frontiers in the reverse graph *RCFG*. In general, our approach can also take quadratic time, but the only quadratic behavior is caused by the output being  $\Omega(N^2)$  in the worst case. In particular, suppose a program is comprised only of straight-line code, **if-then-else**, and **while-do** constructs. By Corollary 2, our algorithm computes control dependences in linear time. We obtain a better time bound for such programs because our algorithm is based on dominance frontiers, whose sizes are not necessarily related to the depth of

ACM Transactions on Programming Languages and Systems, Vol. 13, No. 4, October 1991.

#### 488 • Ron Cytron et al.

the dominator tree. For languages that offer only these constructs, control dependences can also be computed from the parse tree [28] in linear time, but our algorithm is more robust. It handles all cases in quadratic time and typical cases in linear time.

## 9.3 Conclusions

Previous work has shown that SSA form and control dependences can support powerful code optimization algorithms that are highly efficient in terms of time and space bounds based on the size of the program *after* translation to the forms. We have shown that this translation can be performed efficiently, that it leads to only a moderate increase in program size, and that applying the early steps in the SSA translation to the reverse graph is an efficient way to compute control dependences. This is strong evidence that SSA form and control dependences form a practical basis for optimization.

## ACKNOWLEDGMENTS

We would like to thank Fran Allen for early encouragement and Fran Allen, Trina Avery, Julian Padget, Bob Paige, Tom Reps, Randy Scarborough, and Jin-Fan Shaw for various helpful comments. We are especially grateful to the referees, whose thorough reports led to many improvements in this paper.

#### REFERENCES

- 1. AHO, A. V., SETHI, R., AND ULLMAN, J. D. Compilers: Principles, Techniques, and Tools. Addison-Wesley, Reading, Mass, 1986.
- 2. ALLEN, F. E., BURKE, M., CHARLES, P., CYTRON, R., AND FERRANTE, J An overview of the PTRAN analysis system for multiprocessing. J. Parallel Distrib. Comput. 5, (Oct. 1988), 617-640.
- ALLEN, J. R Dependence analysis for subscripted variables and its application to program transformations. Ph.D. thesis, Department of Computer Science, Rice Univ., Houston, Tex., Apr. 1983.
- 4 ALLEN, J R, AND JOHNSON, S Compiling C for vectorization. parallelization and inline expansion. In Proceedings of the SIGPLAN '88 Symposium on Compiler Construction. SIGPLAN Not. (ACM) 23, 7 (June 1988), 241-249
- 5. ALPERN, B, WEGMAN, M. N., AND ZADECK, F. K. Detecting equality of values in programs In Conference Record of the 15th ACM Symposium on Principles of Programming Languages (Jan. 1988), ACM, New York, pp. 1-11.
- 6. BALLANCE, R. A., MACCABE, A. B., AND OTTENSTEIN, K. J. The program dependence web: A representation supporting control-, data-, and demand driven interpretation of languages. In *Proceedings of the SIGPLAN 90 Symposium on Compiler Construction. SIGPLAN Not.* (ACM) 25, 6 (June 1990), 257-271.
- 7. BANNING, J. B. An efficient way to find the side effects of procedure calls and the aliases of variables. In Conference Record of the 6th ACM Symposium on Principles of Programming Languages (Jan. 1979) ACM, New York, pp. 29-41
- 8. BARTH, J. M. An interprocedural data flow analysis algorithm. In Conference Record of the 4th ACM Symposium on Principles of Programming Languages (Jan. 1977) ACM, New York: pp. 119-131.
- 9. BURKE, M. An interval-based approach to exhaustive and incremental interprocedural data flow analysis. ACM Trans. Program Lang. Syst. 12, 3 (July 1990), 341-395.
- 10. BURKE, M., AND CYTRON, R. Interprocedural dependence analysis and parallelization. In Proceedings of the SIGPLAN 86 Symposium on Compiler Construction SIGPLAN Not (ACM) 21, 7 (June 1986), 162-175.

ACM Transactions on Programming Languages and Systems, Vol. 13, No. 4, October 1991

- 11. CARTWRIGHT, R., AND FELLEISEN, M. The semantics of program dependence. In Proceedings of the SIGPLAN 89 Symposium on Compiler Construction. SIGPLAN Not. (ACM) 24, 7 (July 1989), 13-27.
- 12. CHAITIN, G. J. Register allocation and spilling via graph coloring. In *Proceedings of the* SIGPLAN 82 Symposium on Compiler Construction. SIGPLAN Not. (ACM) 17, 6 (June 1982), 98-105.
- 13. CHAITIN, G. J., AUSLANDER, M. A., CHANDRA, A. K., COCKE, J., HOPKINS, M. E., AND MARKSTEIN, P. W. Register allocation via coloring. *Comput. Lang.* 6 (1981), 47-57.
- 14. CHASE, D. R. Safety considerations for storage allocation optimizations. In *Proceedings of the SIGPLAN 88 Symposium on Compiler Construction. SIGPLAN Not. (ACM) 23*, 7 (June 1988), 1-10.
- CHASE, D. R., WEGMAN, M. AND ZADECK, F. K. Analysis of pointers and structures. In Proceedings of the SIGPLAN 90 Symposium on Compiler Construction. SIGPLAN Not. (ACM) 25, (June 1990), 296-310.
- CHOI, J., CYTRON, R., AND FERRANTE, J. Automatic construction of sparse data flow evaluation graphs. In Conference Record of the 18th ACM Symposium on Principles of Programming Languages (Jan. 1991). ACM, New York, pp. 55-66.
- CHOW, F. C. A portable machine-independent global optimizer-Design and measurements. Ph.D. thesis and Tech. Rep. 83-254, Computer Systems Laboratory, Stanford Univ., Stanford, Calif., Dec. 1983.
- CHOW, F. C., AND HENNESSY, J. L. The priority-based coloring approach to register allocation. ACM Trans. Program. Lang. Syst. 12, 4 (Oct. 1990), 501-536.
- 19. COOPER, K. D. Interprocedural data flow analysis in a programming environment. Ph.D. thesis, Dept. of Mathematical Sciences, Rice Univ., Houston, Tex., 1983.
- CYTRON, R., AND FERRANTE, J. An improved control dependence algorithm. Tech. Rep. RC 13291, IBM Corp., Armonk, N.Y., 1987.
- CYTRON, R., AND FERRANTE, J. What's in a name? In Proceedings of the 1987 International Conference on Parallel Processing (Aug. 1987), pp. 19-27.
- CYTRON, R., LOWRY, A., AND ZADECK, F. K. Code motion of control structures in high-level languages. In Conference Record of the 13th ACM Symposium on Principles of Programming Languages (Jan. 1986). ACM, New York, pp. 70-85.
- 23. DENNIS, J. B. First version of a data flow procedure language. Tech. Rep. Comput. Struc. Group Memo 93 (MAC Tech. Memo 61), MIT, Cambridge, Mass., May 1975.
- FERRANTE, J., OTTENSTEIN, K. J., AND WARREN, J. D. The program dependence graph and its use in optimization. ACM Trans. Program. Lang. Syst. 9, 3 (July 1987), 319-349.
- GIEGERICH, R. A formal framework for the derivation of machine-specific optimizers. ACM Trans. Program. Lang. Syst. 5, 3 (July 1983), 478-498.
- 26. HAREL, D. A linear time algorithm for finding dominators in flow graphs and related problems. In Proceedings of the 17th ACM Symposium on Theory of Computing (May 1985). ACM, New York, pp. 185-194.
- 27. HORWITZ, S., PFEIFFER, P., AND REPS, T. Dependence analysis for pointer variables. In Proceedings of the SIGPLAN 89 Symposium on Compiler Construction. SIGPLAN Not. (ACM) 24, 7 (June 1989).
- HORWITZ, S., PRINS, J., AND REPS, T. Integrating non-interfering versions of programs. ACM Trans. Program. Lang. Syst. 11, 3 (July 1989), 345-387.
- JONES, N. D., AND MUCHNICK, S. S. Flow analysis and optimization of LISP-like structures. In *Program Flow Analysis*, S. S. Muchnick and N. D. Jones, Eds. Prentice-Hall, Englewood Cliffs, N.J., 1981, chap. 4, pp. 102-131.
- KENNEDY, K. W. Global dead computation elimination. Tech. Rep. SETL Newsl. 111, Courant Institute of Mathematical Sciences, New York Univ., New York, N.Y., Aug. 1973.
- KENNEDY, K. W. A survey of data flow analysis techniques. In Program Flow Analysis, S. S. Muchnick and N. D. Jones, Eds. Prentice-Hall, Englewood Cliffs, N.J., 1981.
- 32. KUCK, D. J. The Structure of Computers and Computations. Wiley, New York, 1978.
- LARUS, J. R. Restructuring symbolic programs for concurrent execution on multiprocessors. Tech. Rep. UCB/CSD 89/502, Computer Science Dept., Univ. of California at Berkeley, Berkeley, Calif., May 1989.

ACM Transactions on Programming Languages and Systems, Vol. 13, No. 4, October 1991.

- 34 LARUS, J R., AND HILFINGER, P. N Detecting conflicts between structure accesses In Proceedings of the ACM SIGPLAN 88 Symposium on Compiler Construction. SIGPLAN Not. 23, 7 (July 1988), 21-34.
- LENGAUER, T., AND TARJAN, R. E. A fast algorithm for finding dominators in a flowgraph. ACM Trans. Program. Lang. Syst. 1, 1 (July 1979), 121-141
- MUCHNICK, S. S., AND JONES, N. D., EDS Program Flow Analysis. Prentice-Hall, Englewood Cliffs, N.J., 1981
- 37 MYERS, E. W. A precise interprocedural data flow algorithm. In Conference Record of the 8th ACM Symposium on Principles of Programming Languages (Jan. 1981). ACM, New York, pp. 219-230.
- 38. OTTENSTEIN, K. J. Data-flow graphs as an intermediate form. Ph.D. thesis, Dept. of Computer Science, Purdue Univ., W. Lafayette, Ind., Aug. 1978.
- 39. POINTER, L. Perfect report: 1. Tech. Rep CSRD 896, Center for Supercomputing Research and Development, Univ. of Illinois at Urbana-Champaign, Urbana, Ill., July 1989
- 40 REIF, J. H., AND LEWIS, H. R. Efficient symbolic analysis of programs. J. Comput. Syst. Sci. 32, 3 (June 1986), 280-313.
- 41. REIF, J. H., AND TARJAN, R. E Symbolic program analysis in almost linear time. SIAM J.
  Comput. 11, 1 (Feb. 1982), 81-93
- 42. ROSEN, B. K. Data flow analysis for procedural languages J. ACM 26, 2 (Apr. 1979), 322-344.
- ROSEN, B. K, WEGMAN, M. N., AND ZADECK, F. K. Global value numbers and redundant computations. In Conference Record of the 15th ACM Symposium on Principles of Programming Languages, (Jan. 1988). ACM, New York, pp. 12-27.
- 44. RUGGIERI, C., AND MURTAGH, T. P. Lifetime analysis of dynamically allocated objects. In Conference Record of the 15th ACM Symposium on Principles of Programming Languages (Jan. 1988). ACM, New York, pp. 285-293.
- 45. SHAPIRO, R. M, AND SAINT, H The representation of algorithms. Tech. Rep. CA-7002-1432, Massachusetts Computer Associates, Feb. 1970.
- 46. SMITH, B. T., BOYLE, J. M., DONGARRA, J. J., GARBOW, B. S., IKEBE, Y., KLEMA, V. C., AND MOLER, C B. Matrix Eigensystem Routines – Eispack Guide. Springer-Verlag, New York, 1976.
- 47 TARJAN, R. E. Finding dominators in directed graphs. SIAM J. Comput 3, 1 (1974), 62-89.
- WEGBREIT, B Property extraction in well-founded property sets. *IEEE Trans. Softw. Eng.* SE-1, 3 (Sept. 1975), 270-285.
- WEGMAN, M. N, AND ZADECK, F. K. Constant propagation with conditional branches. In Conference Record of the 12th ACM Symposium on Principles of Programming Languages (Jan.). ACM, New York, pp. 291-299.
- 50. WEGMAN, M. N., AND ZADECK, F. K. Constant propagation with conditional branches. ACM Trans. Program. Lang. Syst. To be published.
- 51 WOLFE, M. J. Optimizing supercompilers for supercomputers. Ph.D. thesis, Dept of Computer Science, Univ. of Illinois at Urbana-Champaign, Urbana Ill., 1982
- 52. YANG, W., HORWITZ, S., AND REPS, T. Detecting program components with equivalent behaviors. Tech Rep. 840. Dept. of Computer Science, Univ. of Wisconsin at Madison, Madison, Apr. 1989

Received July 1989; revised March 1991; accepted March 1991

ACM Transactions on Programming Languages and Systems, Vol 13, No 4, October 1991.